www.iiste.org

Development of Resistance to Bacillus thuringiensis (Bt) Toxin by Insect Pests

Girma Gashu Kebede Ethiopian Institute of Agricultural Research, Ethiopia Email address: gashugirma21@gmail.com Phone Number: +251 921 285 605

Abstract

Insect pests are the primary scourge of agriculture down the ages. It is estimated that 14% of crop productivity is misplaced to insect pests on a global scale. To decrease reliance on insecticide sprays, scientists have genetically engineered plants to make insecticidal proteins encoded through genes from the common bacterium Bacillus thuringiensis (Bt). Currently, due to their importance, more than 70 kinds of Cry genes are described (cry1 up to cry70). These endotoxins have been categorized as Cry1-Cry69 and Cyt1-Cyt3 and specific subgroups relying on their amino acid sequence. Of these, some Bt genes such as cry1Ab, cry1Ac, cry2Ab, and cry9C are already being commercially used in GMP. The crystalline proteins get solubilized in midgut at high pH, releasing dendotoxin proteins. The exquisite capability of insects to adapt to Bt-toxin and different manage systems helps the conclusion that evolution of resistance by means of pests is the important hazard to the persevered success of transgenic Bt crop. This paper ambitions to overview the resistance improvement of insect pests towards Bt toxin. Insect populations regularly have herbal genetic variant affecting response to a toxin, with some alleles conferring susceptibility and others conferring resistance. Many laboratory and field researches showed, resistance improvement of insects in opposition to Bt toxin. Field-evolved resistance happens when exposure of a discipline populace to a toxin increases the frequency of alleles conferring resistance in subsequent generations. The chance insect resistance poses to the future use of Bt plant-incorporated protectants haveled into emergence of insect resistance management concept. IRM is of received with the aid of actions taken to prolong the improvement of insect resistance to pest control measures in goal pest populations or by way of practices aimed at decreasing the achievable for insect pests to grow to be resistant to a gene. The danger insect resistance poses to the future use of Bt plant-incorporated protectants have led into emergence of insect resistance management concept.

Keywords:Bt-crops, Resistance development, Bacillus thuringiensis (Bt), Resistance management DOI: 10.7176/JNSR/14-1-04 Publication date: January 31st 2023

1. Introduction

In future years the world will be going through a food shortage crisis, posing a venture for agriculture in growing meals production. Crop injury due to insects, fungi, microorganism and viruses ought to account for up to 35% of whole losses. Improvements to current pest control packages are consequently urgently sought. Some of the chemical pesticides that are currently used to manipulate insect pests are extraordinarily poisonous to nontarget organisms and in many cases are deleterious to the health of human beings and animals, inducing vital human diseases, such as cancer and immune system disorders. In addition, chemical pesticides are recalcitrant, breaking down solely slowly, leading to soil and water pollution. Finally, many pests have developed resistance to specific chemical pesticides, resulting in inefficient insect manipulate applications [1].

The use of microbial pesticides as substitutes for chemical products is an alternative for insect manipulate in main crops. Biological pesticides based totally on entomopathogenic bacteria are based totally in general on Bacillus thuringiensis (Bt). Bt relies on insecticidal toxins, such as Cry and Cyt toxins, all through its pathogenic process. Other organic insecticide merchandise that are commercially on hand are based totally on Serratia entomophilia and Bacillus sphaericus, which produce Sep and Bin insecticidal toxins, respectively [2, 3]. In addition, the microorganism Xenorhabdus and Photorhabdus spp. belonging to the family Enterobacteriaceae related with entomopathogenic nematodes also produce robust insecticidal toxins that could characterize extra alternatives for insect manage [4]. In this evaluation, my center of attention is, the description of the team of three-domain Cry (3d-Cry) toxins produced by means of Bt.

These proteins are produced as crystal inclusions throughout the sporulation segment of increase of the microorganism [5]. 3d-Cry toxins characterize a conceivable choice for the control of insect pests in agriculture and of disease vectors of importance in public fitness [6]. They are relatively specific to their goal insects, killing a confined quantity of species. 3d-Cry toxins are innocuous to humans, vertebrates and plants, and are absolutely biodegradable. However, only a few Bt lines have been used so a long way to produce insecticidal spray products, representing round 2% of the total insecticidal market. Nevertheless, some cry toxin genes have been added into transgenic crops, presenting a nice way to manage insect pests in agriculture and reducing the

international use of field-applied chemical pesticides [7].

In transgenic plants, the Cry protein is produced consistently inside the cells, the toxin is protected from UV inactivation and is highly superb against chewing insects that consume vegetation but additionally in opposition to boring pests that make holes inside the plant tissue, which are extra difficult to manage with classical chemical pesticides than insects that continue to be on the plant surface. In 2010, transgenic corn and cotton producing Bt toxins had been planted on extra than fifty-eight million hectares worldwide. The Cry1Ab and Cry1Ac proteins that are expressed in corn and cotton Bt-plants are active towards the primary lepidopteran insect pests that have an effect on these crops. The principal risk to the long-term efficacy of Bt toxins is the evolution of resistance through pests. It has been proven that bugs can strengthen resistance to Bt toxins in the laboratory and to Bt sprays in the field [8,9,10,11,12,13]. Here evaluate the distinct mechanisms of Cry toxin resistance that have been described in pests. Recently, a novel mechanism of resistance used to be reported in three distinct insect populations, Heliothisvirescens, Plutellaxylostella and Trichoplusiani, the place resistance used to be shown to be genetically linked to mutant alleles of an ATP binding cassette transporter (ABC transporter) subfamily C, member 2 (ABCC2; [14,15]. This protein has not been described either as a binding protein of Cry toxins or as section of the mechanism of action of Cry toxins. In addition, it was once these days pronounced that mutant toxins named Cry1AMod, which are able to oligomerize in the absence of toxin receptors, are additionally able to overcome the high degrees of resistance induced via mutations in the ABC transporter [16].

2. Natural and Treated Habitatsof Bt

The Bt subspecies represents a group of organisms that take place naturally and can be brought to an ecosystem to achieve insect manipulation [17, 18]. In this monograph, a herbal habitat is regarded to be one the place Bt can be isolated when there has been no preceding history of utility the organism to that ecosystem, whereas a handled habitat is one the place Bt can be remoted after a previous history of utility of the organism for insect control.

2.1 Natural Occurrence of Bt

Members of the Bacillus cereus group can be discovered in most ecological niches [19]. Hansen reviewed the prevalence of Bt in the environment. Although the early Bt isolates were pathogenic for insects, it is now obvious that quite a few Bt isolates have no acknowledged goal [20,21]. This lack of insecticidal endeavor may be attributed to the loss of capacity to produce ICPs [22], which might also be due to a mutation in the ICP gene that ought to stop expression [23], or to the loss of ICP encoding sequences. Finally, the lack of acknowledged endeavor of a Bt crystalline toxin may absolutely be defined by a failure to check towards the genuine goal organism. The list of Bt aims is nonetheless increasing. Although the- expertise of the endeavor of Bt populations in the environment is limited, a certain degree of turn-over and vegetative boom should occur, as annual and seasonal variations in numbers and subspecies range of Bt populations have been discovered [24].

2.1.1Bt in Insect Hosts

Numerous Bt subspecies have been remoted from dead insect larvae and in most cases the isolate has poisonous exercise to the insect from which it was once remoted [25]. These organisms have a narrow host vary in the orders Coleoptera, Diptera and Lepidoptera and can proliferate inside our bodies of their host insects. When the contaminated insect larva dies, the useless insect carcass typically incorporates noticeably massive quantities of spores and crystals that may additionally be released into the surroundings [26]. Growth of Bt in non-target organisms has additionally been described. Eilenberg et al. (in press) discovered that Bt multiplication had happened in non-target insects, which have been additionally infected by means of insect pathogenic fungi. When competitive microorganisms were at a low density, recycling of naturally going on Bt in insect cadavers [27].

2.1.2 Bt in Soil

The spores of Bt persist in soil, and vegetative boom happens when vitamins are handy [28,29,30]. DeLuccaand his coworkers in 1981 discovered that Bt represented between 0.5% and 0.005% of all Bacillus species isolated from soil samples in the USA. Martin & amp; Travers recovered Bt from soils globally in 1989. Meadows remoted Bt from 785 of 1115 soil samples, and the proportion of samples that contained Bt ranged from 56% in New Zealand to 94% in samples from Asia and central and southern Africa in 1993.

2.1.3Bt on Plant Surfaces

Bt has been found notably in the phylloplane. Numerous Bt subspecies have been recovered from coniferous trees, deciduous trees and vegetables, as nicely as from different herbs [31]. The Bt isolates have demonstrated an extensive variety each with specific activities to pests from the orders Coleoptera and Lepidoptera and with unknown activities. The bacterium has additionally been remoted from saved grain products [32].

2.2 Treated Habitats

Treated habitats are the locations where Bt pesticides (usually a combination of spores and crystals) have been

applied. In Canada, estimated that about 10¹⁵ doable Btk spores per ha have been released in a common spray operation to control spruce budworm (Choristoneurafumiferana) [33].

2.3 Classification of BtSubspecies

The classification of Bt subspecies based on the serological analysis of the flagella (H) antigens used to be delivered in the early 1960s [34]. This classification by using serotype has been supplemented via morphological and biochemical criteria. Until 1977, solely thirteen Bt subspecies had been described, and at that time all subspecies had been poisonous to Lepidopteran larvae only. The discovery of other subspecies poisonous to Diptera, Coleoptera [35] and curiously Nematoda [36] enlarged the host range and markedly extended the quantity of subspecies. Up to the end of 1998, over 67 subspecies primarily based on flagellar H-serovars had been identified.

3.Nomenclature and Structure of BtToxin

3.1 Bt Toxin Nomenclature

Since the identification and cloning of the first Bt insecticidal crystal protein gene in 1981, the quantity of genes coding for novel insecticidal proteins has always increased, generating the need for a prepared nomenclature system. In the first such system, names for Cry toxins and their corresponding genes covered a Roman numeral (primary rank distinction) relying on the insecticidal undertaking of the crystal protein, namely: CryI for proteins poisonous for lepidopterans, CryII for proteins with toxicity towards both lepidopterans and dipterans, CryIII for proteins poisonous for coleopterans and CryIV for proteins toxic exclusively for dipterans [37]. However, this system exhibited necessary complications; for instance, the undertaking of new toxins had to be assayed against a developing listing of insects earlier than the gene and the toxin could be named, some novel homologous proteins were in truth non-toxic as expected, and others (e.g., Cry1I) exhibited twin toxicity against dipteran and lepidopteran species. To avoid these problems, the Bacillus thuringiensis Toxin Nomenclature Committee used to be created and a novel machine of classification proposed [38]. In this new system, a novel toxin is given a four-rank name relying on its diploma of pairwise amino acid identification to previously named toxins; additionally, grouping with the aid of this criterion does not mean a similar protein structure, host vary or even mode of action. Arabic numbers are used for the first and fourth ranks, and uppercase and lowercase letters are assigned for the second and third ranks, respectively.

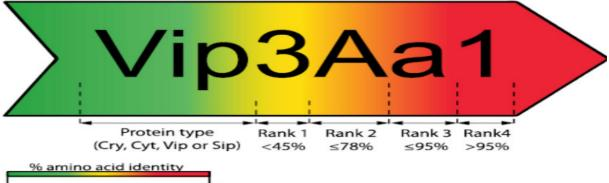


Fig 1: Schematic overview of the modern nomenclature gadget used via the Bt Toxin nomenclature Committee for δ -endotoxins (Cry and Cyt) and secretable (Vip and Sip) toxins. In this example, numbers point out one of a kind Vip proteins changing rank 1 depending of proportion amino acid similarity (for Vip proteins this rank may additionally change to date amongst Vip1, Vip2, Vip3 and Vip4). The equal rule applies for ranks 2, three and 4 assigning a specific identification digit/letter.

In this way, proteins sharing less than 45% pairwise identity are assigned a different main rank (an Arabic number e.g., Vip1 and Vip2); two proteins sharing much less than 78% pairwise identity are assigned a one-of-a-kind secondary rank (a capital letter e.g., Vip3A and Vip3C); proteins sharing less than 95% pairwise identity are assigned a special tertiary rank (a lowercase letter, e.g., Vip3Aa and Vip3Ab); and in the end to differentiate between proteins sharing greater than 95% pairwise identity, a quaternary rank is assigned (an Arabic number, e.g., Vip3Aa1 and Vip3Aa2) [39]. However, such quaternary ranks are assigned to each independently sequenced toxin-coding gene; therefore, although some proteins may additionally have specific quaternary ranks, they should simply share equal amino acid sequences. This nomenclature gadget is usually applied to δ-endotoxins (Cry and Cyt) and secretable (Vip and Sip) Bt toxins.

3.2 Structure of Bt Toxin

The three-dimensional structure of Cry toxins has been posted viz. Cry3Aa, Cry1Aa, Cry1Ac, Cry2Aa, Cry3Bb,

Cry4Ba, Cry4Aa and Cry8Ea1. All Cry toxins contain three structural domains and share a high degree of topological similarity [40]. Domain I composed of a bundle of seven α -helices related by loops. The α -helical bundle has a central amphipathic α helix that is well conserved amongst all the toxins described. Various mutations in Domain I appear to abolish toxicity however now not binding to cellular receptors. Whether these mutations have an effect on overall conformation of the toxin molecule, compromising toxicity, is not known. Domain II consists of three units of antiparallel β - sheets, every terminating with a loop. The beta sheets are packed around a central hydrophobic core forming a so-called beta-prism structure.

Domain III is a sandwich of two antiparallel β -sheets that structure a "jelly-roll" topology. Results of sitedirected mutagenesis and truncation analysis provide strong evidence for the involvement of Domains II and III in receptor binding and insecticidal exercise. Domain I purportedly function to shape ion channels in the cell membrane and the hydrophobic motifs within this domain are what effect toxicity. Upon contact with the cell membrane, the domain undergoes refolding to facilitate insertion of the toxin into the membrane as with different bacterial toxins. Several articles have stated that hydrophobic α -4 and α -5 helices insert into the membrane and that this orientation is responsible for toxicity. However, there is no in situ or in vivo evidence to support these claims Domain II is the most divergent domain amongst the Cry toxins and its alternative or switching with domains II and III of other toxins can have an effect on host specificity. What influence loop size has on domain structure and function is not known. Certainly, the span of the loops contributes to the configuration of Domain II and, most likely, influences the interactions of all three domains as well as the binding of character toxins to their cognate receptors [41]. Whatever their structural or functional roles, the loops show up to be key factors in receptor recognition, binding and specificity.

Domain III has been correlated with receptor binding and channel formation in the cell membrane. In vitro Domain III swapping in sure Cryl toxins, has resulted in differences in insect specificity. Domain III swapping has been recommended as an evolutionary scheme and that such endeavor may also be responsible for the emergence of toxins with varying specificities [42].

Bt toxins have been inserted into crop vegetation to furnish protection towards unique groups of insect pests. Many

vegetation such	as veggies forage crops, roo	t crops, cereals, and trees are now being	modified to be covered toward
bugs by means	of Bt toxins [43].		
Crop	Gene	Target pest	
Cotton	cry1Ab/cry1Ac	Bollworms	
Corn	cry1Ab	European corn borer	
Potato	cry3a	Colorado potato beetle	
Rice	cry1Ab/cry1Ac	Stem borers and leaf folders	
Tomato	Cry1 Ac	Fruit borer	
Brinjal	cry1Ab/cry1B	Shoot and fruit borer	
Canola	crylAc	Diamondback moth	
Soybean	crylAc	Soybean looper	
Corn	cry1Ab/cry1A	European corn borer	
Potato	crylAb	Tuber moth	

4. Transgenic Plants Expressing Bt Toxins

 Totale
 Crystile

 Table 1: Transgenic Plants Expressing Bt Toxins

4.1 Global Status of Transgenic Bt-Crops

Cry gene used to be first delivered into tobacco and tomato flowers in 1987. These transgenic hybrids expressing the insecticidal toxin (Bt plants) are capable to withstand insect assault due to remarkable expression ranges of a Cry toxin [44]. Introduced on the market in 1996, Bt flowers expressing Insect resistance occupied thirty-seven percentage of international share in 1996 and this mirrored an enormous acreage of Bt cotton and a decrease acreage of Bt corn in the USA. In 1996, herbicide tolerance used to be first adopted in soybean in the USA and Argentina, and in canola in Canada. Herbicide tolerance, the third ranking trait in 1996, occupying 23 percentage of the area, moved to the top-ranking role in 1997 with fifty four percent of the area. The 3.8-fold amplify in insect resistance between 1996 and 1997 is largely due to a tenfold expand in Bt corn in the USA, and to a smaller make bigger in Bt cotton in the USA. Virus resistance reduced sharply from 40 percent in 1996 to 14 percentage in 1997 reflecting the highly slower increase charge of virus resistant crops, in particular in China, compared with herbicide tolerant and insect resistance (31 percent) and the diminishing share of virus resistance; whereas high-quality features occupied less than one percent in each 1996 and 1997, they increased threefold in 1997 and this trait class can be anticipated to enlarge in the future as output qualities end up tremendously greater vital than input characteristics [45]. In 2010, one toxin included about 50 million hectares (ha) worldwide and have been planted

on200 million hectares (ha) for the reason that 1996. More precisely, Bt corn and Bt cotton blanketed forty-two million ha in 2007 and their target insect are Lepidoptera and Coleoptera [46].

According to ISAA, 2017 report, the place of biotech crops with the insect resistance trait increased by a minimal 1% from 23.1 million hectares in 2016 to 23.3 million hectares in 2017.

	1,		/			
Traits	2016	%	2017	%	+/-	%
Herbicide Tolerance	86.6	47	88.7	47	2.1	2%
Stacked Traits	75.4	41	77.7	41	2.3	3%
Insect resistance	23.1	12	23.3	12	0.2	1%
Virus resistance /others	<1	<1	<1	<1	<1	<1
Total	185.1	100	189.8	100	4.7	+3%
~						

Table 2. global area of biotech crops.2016-2017: by trait (million hectares)

Source: ISAAA,2017

In 2017, 70.8% of the permitted events had been stacked or pyramided. This style of stacked events out numbering the single occasions started out in 2008 and peaked in 2013 (figure 2). This is an indication that technology builders reply to farmers' preference for biotech events/varieties with more traits to offer for cost reduction and better monetary profit. In which activities with both herbicide tolerance and insect resistance comprised 40% of the events approved, while occasions with greater than one trait (HT + PC, IR + DR, and HT + PQ) make up at least 51% of the authorized events. This trend will in all likelihood continue into the future when you consider that farmers demand more qualities in an event, especially in maize.

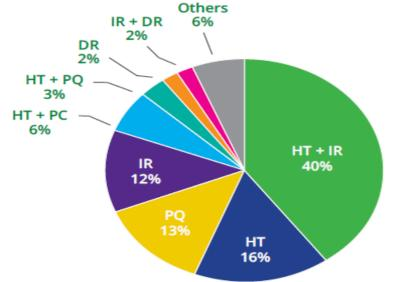


Fig.2. Distribution of transgenic crops with traits Source: ISAAA.2017

HT - Herbicide Tolerance; IR - Insect Resistance; DR - Disease Resistance; PC - Pollination Control; PQ -Modified Product Quality: Anti-allergy; Delayed Fruit Softening; Delayed Ripening; Enhance Vitamin A Content; Modified Alpha-Amylase; Modified Amino acid; Modified oil/fatty acid; Modified starch/carbohydrate; Nicotine Reduction; Non-Browning Phenotype; Phytase production; Reduced Acrylamide Potential; Reduced Black Spot Bruising.

5.Ecological Aspects of BtCrops

5.1 Potential for the Evolution of Resistant Insect Populations

All insecticides create resolution pressure on goal populations, and the mode of action of Bt toxins (binding to a specific receptor on midgut epithelial cells) provides a clear possibility for pests to evolve resistance. The first evidence of this technique used to be determined in 1985, when resistant meal moths (Plodia interpunctella) were determined in grain stores that had been sprayed with Bt spores. The determination pressure was recreated in the laboratory, showing the evolution of resistant strains after 15 generations of sublethal selection [47], 1985). Resistance was once additionally observed in wild populations of the diamondback moth (Plutellaxylostella) feeding on watercress in Hawaii that had been sprayed with Bt up to four hundred instances [48]. Laboratory experiments had been capable to produce Bt-resistant sorts of several additional species that had now not advanced resistance in the wild, suggesting that the intensive use of single Cry proteins was in all likelihood to end result in the evolution of resistant strains [49].

The Bt crop enterprise is conscious of the danger of resistant pests, and many seed carriers insist on

customer agreements that mandate the use of preventative measures, especially the refugia strategy in which a share of any field containing Bt crops should be planted with the non-transgenic range to encourage the breeding of nonresistant pests. The considerable use of this method is possibly accountable for the outstanding lack of resistant populations even in areas dedicated to high-intensity Bt agriculture for 15 years. Tabashnik and coworkers have studied pest populations on Bt sites in the United States, Australia, China and Europe and have located that amongst six principal insect pests, field resistance passed off in solely one species (H. zea) and solely at a confined wide variety of websites in Arkansas and in Mississippi, no longer in, for example, North Carolina, the place where refuge areas are typically larger [50].

The prolonged efficacy of the first technology of Bt vegetation for greater than a decade in opposition to almost all centered pest populations has handed the expectations of many entomologists working on population genetics [51]. Although built-in pest management techniques have been cautiously carried out by using growers, the absence of resistant populations in the wild suggests that resistance may additionally appeal to a health penalty in the absence of the toxin [52].

5.2 Environmental Impact

Although there is tons debate each politically and publicly regarding the environmental have an impact on of genetically engineered crops, it is clear that Bt plants have provided sizeable environmental benefits. The deployment of Bt vegetation has reduced the use of pesticides, additionally saving on fossil fuels required for spraying, reducing CO2 emissions by using limiting the want for ploughing, and conserving soil and moisture by means of encouraging no-tilling agriculture. The cumulative discount in pesticide use for the duration 1996–2008 was once about 356 tones (8.4%), which is equivalent to a 16.1% reduction in the associated net environmental affect as measured with the aid of the environmental influence quotient (EIQ). The corresponding facts for 2008 alone published a reduction of 34 600 heaps of pesticides (9.6%) and a reduction of 18.2% in EIQ [53].

In countries such as India, China, Argentina and Brazil, which are the most enthusiastic adopters of Bt agriculture after the United States, the biggest influence of Bt has been the discount in the variety of pesticide sprays (from sixteen down to 2–3 per growing season) and a concomitant reduction in the quantity of poisonings prompted by means of chemical exposure. These factors, collectively with average yield increases of up to 10%, have raised internet profits through as lots as 40% [54].

5.3 Beneficial Insects

The possible impact of Bt crops on really helpful insects was once introduced into focus by means of the now discredited Monarch butterfly study, which suggested Monarch larvae feeding on leaves protected in pollen shed from Bt maize vegetation (event Bt176) did no longer grow as hastily as these feeding on uncontaminated leaves. This report used to be seized on by means of opponents of genetic engineering technological know-how and is still routinely mentioned as an argument towards the deployment of Bt plants no matter follow-up research discovering no proof for a statistically extensive effect. Field studies on the New Leaf potato (Cry3Aa) confirmed that the toxin particularly affects the Colorado potato beetle and has no deleterious impact on other insects in the potato field, along with the beetle's natural predators. In contrast, chemical sprays killed each the beetle and its predators, leading to an explosion in the populace of vectors carrying viral pathogens, accordingly increasing the chance of potato virus diseases [55].

Any effect on herbal predators that typically maintain pest populations in check ought to have knock-on results in the course of the food web, so cautious research of these consequences is required [56]. One such learn about appeared at nontarget arthropod predators in Bt maize fields (specifically events MON 810 expressing Cry1Ab, MON 88017 expressing Cry3Bb1 and a stacked range MON 89034 · MON 88017, expressing Cry1A105, Cry2Ab2 and Cry3Bb1). The find out about showed that the predator and alternative prey populations naturally adjusted to replicate the absence of the targeted pest [57].

Bt maize elevated the populace of corn aphid (Rhopalosiphummaidis) which resulted in greater honey dew synthesis, which expanded the wide variety and sturdiness of the lepidopteran larval parasitoid Cotesiamarginiventris. Bt cotton appears to have no impact on the cotton aphid (Aphis gossypii) population, and the Bt toxin used to be no longer detected in the honey dew, which is an electricity source for many arthropod species consisting of predators and parasitoids. Bt cotton consequently has no poor have an impact on really helpful insects in the cotton ecosystem [58].

5.4 Secondary Pests

A secondary pest is a pest species whose numbers are usually kept in take a look at through the presence of a most important pest, such that no control measures are necessary. However, removing of the major pest may bring up the secondary pest to fundamental status, perhaps even affecting surrounding plants that are no longer typically by means of both the primary or secondary pest species. Cotton bollworm is a principal pest of cotton,

and it suppresses the populace of mirid bugs, i.e. homopteran bugs that feed on plant sap. Bt cotton represents approximately 95% of all cotton in Northern China and is deadly to the cotton bollworm at the larval stage, so a find out about used to be carried out to appear at any effect on mirid bug populations [59].

The study showed that mired bug populations have no longer expanded in nontrans-genic cotton due to the fact that species is managed by means of broad-spectrum pesticides that are also used to kill bollworm larvae. In Bt cotton, the mired malicious program populace has increased each year from 1997 to 2008 and has won the repute of a fundamental pest, a phenomenon that is now impacting on unrelated plants such as dates, grapevine, apple, peach and pear. Although this is an undesirable outcome, it is really balanced by way of the improved insect biodiversity discovered in Bt cotton in China. Field research published 31 insect species in Bt plots (23 beneficial) in contrast to 14 species in non-Bt plots, and solely 5 of which were really helpful [60].

5.5 Environmental Diversity

In addition to insect populations, it is useful to learn about the impact of Bt on different components of the ecosystem, in particular the soil as this is the place Bt spores give up when washed from the plant surface, and is the destination of Bt toxins exuded from plant roots, released from pollen grains and launched from decaying or residual plant biomass ploughed into the soil. Earthworms (oligochaetes) are correct indicators of time-honored soil health and comparisons of earthworm numbers in plots containing nontrans-genic maize and Bt maize expressing cry1Ab (events Bt11 and MON 810) and cry3Bb1 (event MON 863) over four years confirmed no differences in improvement or biomass [61]. More earthworms have been located within the rows of maize flora than between them in all plots, perhaps due to the fact that soil is lighter and has more organic recreation and therefore represents a better supply of nutrients.

6. Mode of Action

There are numerous models reviewed in the literature that are seeking to explain how Cry toxins exert their killing capacity, but solely two are properly accepted. The first one postulate that Cry toxin binds to midgut receptors, oligomerizes and inserts into the membrane to form lytic pores. The concept that Cry toxins assemble lytic pores in the plasma membrane by forming oligomers is based totally on detection of ion fluxing in brush border membrane vesicles and synthetic lipid bilayers dealt with Cry toxins however no direct evidence has been provided for such a mechanism in either dwelling cells or an insect [62]. In fact, it has been shown that toxin oligomers integrated into the plasma membrane of living cells do no longer form lytic pores and are not toxic. Furthermore, research of mutated Cry toxins demonstrates that neither toxin oligomers nor commensurate modifications in membrane vesicle permeability correlate without delay with toxicity.

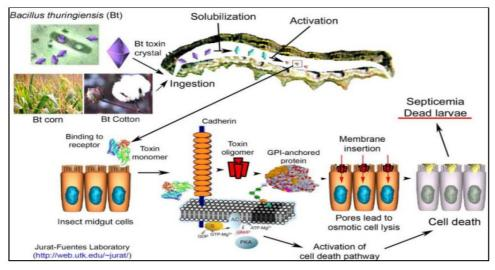


Fig 3: Showing mechanism of mode of action (Bravo A et al., 2007)

Advanced second model challenges the idea that Cry toxin kills cells completely by osmotic lysis [63]. Instead, toxin monomer binds to the cadherin receptor BT-R1 and prompts Mg2+ established signal-transduction pathway leading to cell death. The model demonstrates that, in residing cells Cry1Ab oligomers, integrated into the cell membrane do no longer correlate with cytotoxicity. Actually, toxin motion is a lot extra complex than the proposed toxin-induced osmotic lysis. Cry toxin action is a complex, dynamic technique that entails univalent binding of toxin to the pretty conserved structural motif in the cadherin receptor BT-R1. In turn, a cascade of events is brought about that leads to a shape of programmed cell membrane death referred to as oncosis. Binding of Cry1Ab toxin to the BT-R1 receptor induces a molecular sign that stimulates heterotrimeric

G protein and adenylyl cyclase with an accompanying dramatic enlarge in production of cAMP. The cAMP prompts protein kinase A, bringing about an array of cell alterations, which consists of cytoskeletal rearrangement and ion fluxing. Acceleration of this 2nd messenger pathway alters the chemistry of the cell membrane and brings about cell death. Furthermore, the killing mechanism involves advertising by the toxin of exocytotic translocation of BT-R1 from intracellular membrane vesicles to the cell membrane. Movement of the receptor is mediated by toxin-induced signal-transduction, and amplification of this signaling is correlated immediately to the execution of cell dying [64].

7. Resistance of Insect Pests Against Bt-Toxin

Resistance is a heritable change in the sensitivity of a pest population that is mirrored in the repeated failure of a product to acquire the expected stage of control. The most urgent problem touching on to the realistic implementation of transgenic flora in agricultural systems is the attainable for fast improvement of insect resistance due to the robust temporal and spatial choice strain of Bt toxins managed by a single gene [65]. Already, about 17 insect species have emerge as resistant to Bt in the laboratory, but solely one species has shown enormous resistance in the field. It is broadly viewed to be solely a be counted of time before resistance occurs in Bt-plants [66]. In addition to the prices associated with the loss of the product and the development of choice manage strategies (either transgenic or conventional), the improvement of resistance will jeopardize the use of related Bt bio-pesticides for all customers along with those now not the use of transgenic technologies.

Insect populations often have natural genetic variation affecting response to a toxin, with some alleles conferring susceptibility and others conferring resistance. Alleles conferring resistance are typically rare in insect populations before the populations are exposed to a Bttoxin, with empirical estimates often close to one in a thousand [67, 68].

The first documented case of resistance to Bt-crops used to be H. zea to Bt-cotton expressing Cry1Ac in the US [69]. However, resistance of H. zea to Bt-cotton is controversial as it was once cautioned that the definition of resistance as an enlarge in the frequencies of resistance alleles based on bioassays carried out beneath laboratory prerequisites barringapparent area screw ups used to be no longer precise. Nevertheless, other cases of resistance to Bt-crops followed, such as S. frugiperda to Bt-corn expressing Cry1F in Puerto Rico [70], Busseolafusca to Bt-corn expressing Cry1Ab in South Africa, P. gossypiella to Bt cotton expressing Cry1Ac in India [71]) and in China [72], and H. armigera to Bt-cotton expressing Cry1Ac in China or Cry2A in Australia [73]. In Puerto Rico and South Africa, extensive field failures have been also observed. These records advise that resistance to Bt-crops is an emerging trouble that is possibly to endanger this science if counteractions to remedy it are no longer undertaken.

Field-evolved resistance takes place when exposure of an insect populace to a toxin will increase the frequency of alleles conferring resistance in subsequent generations. Strong evidence of field-evolved resistance to the Bt toxins in transgenic plants has been reported for some populations of three centered noctuid moths: Busseolafusca, Helicoverpazea, and S. frugiperda.Field-evolved resistance of S. frugiperdatoBt corn producing Cry1F came about in four year in the United States territory of Puerto Rico, making this the quickest documented case of field-evolved resistance to a Bt crops.

7.1 History of Resistance to Bt Crops

The first case of insect-resistance to Bt crops was reportable in Mississippi and Arkansas between 2003 and 2006 in caterpillar HelicoverpaZea. The caterpillar resistance was discovered once AN entomologist's team type University of Arizona investigated revealed information from observation studies of six main caterpillar pests of Bt crops in U.S, Australia, China and European country. This case was reportable once seven years after being introduced by Bt cotton [74]. Then, different cases of resistance to Bt toxins has been declared in several Bt crops, such as, bollworm Pectinophoragossypiella evolved resistance to Cry1Ac in Bt cotton [75,76,77], genus Spodopterafrugiperda to Cry1F in Bt corn, Busseolafusca (Fuller) to Cry1Ab in Bt corn, Helicoverpapunctigera and Helicoverpaarmigera to Cry2Ab in Bt cotton [78 79]. Diabroticavirgifera showed resistance to Cry3Bb1 in Bt maize [80]. S. frugiperda evolved resistance to Cry1Fa poisonous substance in Bt corn [81,82, 83].

8. Mechanisms of Resistance Development of Insects to Bt-toxin

8.1Proteolytic Activation of Cry Toxins

In Plodia interpunctella and Heliothisvirescens, resistance to Cry1A used to be shown to be due to the fact of defects in midgut protease things to do that affected the activation of Cry1A protoxins. Such a mechanism of resistance would be well matched with both models for the mode of motion of Cry toxins (i.e. pore formation and signal transduction, [84].

8.2 Receptor Binding

In the case of the cotton pests H. virescens, Pectinophoragossypiella and Helicoverpaarmigera, Cry1A resistance

has been linked to mutations in the foremost receptor gene (i.e. in cadherin). This mechanism of resistance is additionally well suited with each fashions of the mode of action of Cry toxins. However, the statement that Cry1AMod toxins, which lack helix a-1 and consequently pass by interaction with cadherin, are nevertheless poisonous to the resistant larvae that lack cadherin, absolutely favors the pore-forming model. Other receptor molecules have additionally been implicated in resistance. In the H. virescens YHD2 resistant strain, a mutated cadherin allele used to be responsible for 40–80% of Cry1Ac resistance levels. However, additional mutations linked to resistance in this stress affected the manufacturing of a glycosylphosphatidylinositol inositol (GPI)-anchored alkaline phosphatase. A Spodopteraexigua strain that is resistant to Cry1C was shown to lack the mRNA transcript encoding a GPI-anchored aminopeptidase N1. Silencing of aminopeptidase N of Spodopteralitura by means of RNAi resulted in tolerance of larvae to Cry1C. The lack of GPI-receptors as the underlying reason for resistance is solely well matched with the pore forming model [85]. Finally, in the case of the nematode Caenorhabditis elegans, resistance to Cry5B led to the identification of countless genes that encoded glycosyl transferases that are concerned in the synthesis of invertebrate-specific glycolipids.

8.3 Esterase Sequestration and Elevated Immune Response

An H. armigera Cry1Ac-resistant stress confirmed extended production of gut esterase, which has been implicated in chemical insecticide resistance owing to their capacity to hydrolyze insecticidal esters and to sequester xenobiotics, bound and sequestered Cry1Ac toxin. Feeding a sub-lethal concentration of Cry1Ac toxin to Ephestiakuehniella led to tolerance to Cry1Ac toxin that correlated with an accelerated immune response related with the manufacturing of pro-coagulants that understand and form unique aggregates around pathogens or toxins, such as hexamerin for H. armigera, or lipophorin for E. kuehniella. Both esterase sequestration and an extended immune response are well matched with both feasible mechanisms of the mode of motion of Cry toxins [86].

Scientific name	Common name	Main affected crops	Resistance to cry toxin	Mechanism of resistance	
Caenorhabditis elegans	Nematode worm	-	Cry5B	Defects in glycolipid synthesis	
culex quinquefasciatus	Mosquito	-	Cry4A, cry4B, cry11Aa	Unknown	
Ditraea saccharalis	Sugar can borer	Corn, sorghum, sugar	Cry1AB	Unknown	
Ephestia kuehniella	Mediterranean flour moth	Stord flours	Cry1A, cry2A	Tolerance owing to over production of lipophorin	
Helicoverpa armigera	American bollworm	Cotton, bean, corn, sorghum	Cry1Ac	Lack of cadherin receptor, over production of esterase and hexamerin	
Helicovera zea	Corn earworm	Corn, cotton. Tobacco, tomato	Cry1Ac	Unknown	
Helioithis viresenc	Tobacco budworm	Cotton, corn tomato	Cry 1Ac, cry 2Aa	Lack of cadherin and alkaline- phosphatase receptors. Defects in protases	
Pectinophora gossypiella	Pink bollworm	Cotton	Cry1Ac, cry 1Ab	Lack of cadherin receptors	
Plodia interpunctella	Indian meal moth	Meals, flours, nuts	Bt supspp. Entomocidus	Defects in midgut protases	
Plutella xylostella	Dimond back moth	Brassicae crusifereae	Cry1Ac, cry1Ab	Unknown, recessive	
Spodopetra exigua	Beet armyworm	Rice, sugar, beet,cotton, tomato	Cry1C	Lack of aminopeptidase	
Trichoplusia ni	Cabbage looper	Brassicae	CryAc	Unknown, recessive	

Table 3: Mechanism of resistance development to Bt by insect pests. Adopted from Tabashnik, et al.2013.

9. Resistance Monitoring Methods

Accurate resistance monitoring requires contrast of insect discipline populations on Bt plants as properly as from different sources including non-Bt host plants. Sampling and testing of target pest insects surviving on or close to Bt vegetation is imperative for early detection of field-evolved resistance [87]. Failure to pattern such bugs

favors underestimation of the frequency of resistance, which can put off detection of resistance and is opposite to the major purpose of resistance monitoring. Although most lookup on Bt toxins focuses on physiologically based totally resistance, behavioral modifications can additionally purpose resistance via lowering exposure to a toxin [88]. To measure susceptibility, bugs are uncovered to toxins in bioassays. Susceptibility of a subject populace is generally measured with the aid of sampling insects from the field, rearing their progeny in the laboratory, and finding out how the progeny reply to weight loss program handled with toxin or to components of Bt plants such as leaves. With rigorous manage of environmental conditions, this method allows one to infer that any differences in susceptibility are heritable.

In some cases, field-collected bugs are pooled in giant corporations for mating in the laboratory to generate field-derived lines for bioassays [89]. Alternatively, families derived from single wild gravid ladies or from single-pair crosses carried out in the laboratory can be reared and examined one by one using F 1 or F2 screening procedures [90]. Whereas bioassays with plants allow greater direct inferences about survival on Bt crops in the field, eating regimen exams allow willpower of responses to precise toxin concentrations. Both strategies are valuable; they are most effective when used in concert [91]. Results of weight loss plan or plant bioassays report field advanced resistance if they exhibit that publicity to a toxin in the subject has brought about a genetically based decrease in the susceptibility of one or extra populations. Field advanced resistance can be proven immediately by using displaying decreases in susceptibility over time for one or more field populations exposed to toxin. More commonly, field-evolved resistance is documented circuitously with the aid of displaying that one or greater discipline populations with a history of exposure to toxin are much less prone than conspecific discipline populations or laboratory strains that have had little or no such exposure [92]. Thus, susceptible strains used for assessment should be consultant of susceptible field populations; they ought to now not be contaminated with resistance alleles from resistant laboratory lines or infused with resistance alleles from subject populations

The most frequent and definitive measure of susceptibility is primarily based on mortality of bugs uncovered to toxin. Many resistance monitoring studies have used food regimen bioassays to examine the concentration of toxin inflicting 50% mortality (LC50) in lines derived from subject populations uncovered to Bt plants to susceptible laboratory or field-derived traces [93]. A statistically considerable distinction between strains is typically confirmed by no overlap of the 95% fiducial limits of their LC50 values, which is a conservative criterion [94]. LC50 information also allow calculation of the resistance ratio, which is the LC50 cost of a field-derived strain divided by way of the LC50 value of a conspecific inclined strain, with each traces tested under the equal conditions. Higher resistance ratios grant better proof of resistance. Resistance ratios 10 are more probably to replicate genetically primarily based decreases in susceptibility [95].

10. Insects Resistance Management

10.1 Theory for Managing Pest Resistance to BtVegetation

The refuge strategy has been the major approach used global to lengthen pest resistance to Bt plants and has been mandated in the United States, Australia and someplace else [96,97,98]. Despite implementation of some resistance management practices for traditional insecticides, the mandates for the refuge method are phase of an extraordinary proactive effort to sluggish resistance to Bt plants that acknowledges each their value and the strong danger of resistance. The thought underlying the refuge method is that most of the rare resistant pests surviving on Bt vegetation will mate with the exceedingly abundant inclined pests from close by refuges of host plants besides Bt toxins [99,100,101,102]. If inheritance of resistance is recessive, the progeny from such mating will die on Bt crops, extensively delaying the evolution of resistance. This method is sometimes referred to as the 'high dose refuge strategy' because it works first-class if the dose of toxin for insects eating Bt vegetation is excessive sufficient to kill all (or nearly all) of the offspring from mating between resistant and susceptible. Therefore, in theory, three key elements prefer success of the refuge strategy: first, recessive inheritance of resistance; second, low resistance allele frequency; and third, considerable refuges of non-Bt host vegetation near Bt crops [103].

Transgenic vegetation that express Bt proteins for the manipulate of insect pests (Bt crops) have been commercialized all through the world. The danger insect resistance poses to the future use of Bt plant-incorporated protectants have led into emergence of insect resistance administration concept. IRM is of won importance as it is stated to be the key to sustainable use of the genetically modified Bt crops. It might also be described as a program consisting of movements taken to delay the development of insect resistance to pest manipulate measures in goal pest populations or via practices aimed at lowering the possible for insect pests to come to be resistant to a gene [104].

10.2 Refuges

Refuges are host flowers that do no longer include the particular insect protection trait, permitting a component of the goal pest populace to break out exposure so that susceptibility to the trait can be maintained in the

population. The refuge method has been the chief strategy used worldwide to prolong pest resistance to Bt plants [105]. This strategy, which has been mandated in the United States and elsewhere, is based totally on the notion that most of the rare resistant pests surviving on Bt crops will mate with plentiful prone pests from close by refuges of host vegetation except Bt toxins [106,107]. If inheritance of resistance is recessive, the hybrid progeny from such mating will die on Bt crops, substantially slowing the evolution of resistance. This strategy is every now and then called the "high-dose refuge strategy" because it works exceptional if the dose of toxin ingested by means of bugs on Bt flowers is excessive adequate to kill all or nearly all of the aforementioned hybrid progeny [108,109].

10.3Multigene Strategy (Pyramided Plants)

Viable complementary approach that will emerge in the near future and that is nice adopted concurrently with Strategy A and B is the deployment of multiple resistances, or pyramiding of resistance genes. This approach requires more than one resistance gene with exceptional modes of motion (or binding websites in the case of Bt) to be handy for a given insect species. It may want to be carried out both with extra cry genes or with novel techniques of insect resistance, but requires the use of refuges. One purpose why this strategy should be adopted in conjunction with refugia and high dose expression of the toxin is that some insect resistance, as validated in the laboratory, may also evolve for two genes at the identical time (called cross-resistance).Pyramiding: A unique case of gene stacking where at least two modes of motion towards the equal target pests are supplied via two or greater genes blended in a single genotype. To engineer vegetation that express at least two poisonous compounds that acts independently, so that resistance to one does now not confer resistance to the other. This approach, known as gene pyramiding, grew to be a commercial fact in 2003 with the introduction of Bollgard II [110].

10.4 High Dose Strategy

Appropriate resistance management method is quintessential to mitigate the development of insect resistance to Bt proteins expressed in transgenic crop plants. The 1998 Subpanel recognized that resistance administration packages need to be based totally on the use of each a high dose of Bt and structured refuges designed to provide sufficient numbers of susceptible grownup insects. The basic principle of the high-level expression approach, which have to additionally be incorporated into the combination and refuge approach discussed above, is to set up flora with excessive ranges of expression of the toxin over with the expectation that it would take a lengthy time for insects to overcome the toxin. It assumes that most or all resistance is recessive or at worst additive, and that most resistance carriers would be heterozygous. The method additionally anticipates that even resistant homozygote would be killed by using the excessive degree of toxin as the toxin would minimize the insect's fitness. For that model to work, except the concurrent use of refuge areas, many assumptions need to be met (Graham M 2010). The predictions emerge as complicated when a couple of bugs and a couple of plants are deployed in a region.

10.5 Targeted Expression

Targeted expression is also complementary to strategies A and B and will become possible in the near future. A toxin gene is expressed only specifically in a certain vulnerable part of the plant (e.g. stem in the case of corn/maize borer), or is expressed both in a certain part of the plant as well as at a particularly critical time in the development of the plant (e.g. flowering). This strategy would allow plenty of susceptible insects to breed normally, thus increasing their predator and parasitic populations, while at the same time be prevented from causing damage in the critical plant parts or life cycles. Much has been achieved in this direction over the past years with progress in the understanding of gene regulation [111].

11.Recent Progress on the Interaction Between Insects and Bacillus Thuringiensis Crops

The first insect-resistant Bt-transgenic maize was once developed in the United States in 1986, but did not enter commercial production until 1996. Subsequently, three Bt-transgenic maize traces had been commercialized in the United States, and in 2017, 59.7 million hectares amongst 14 nations had been planted in transgenic maize [112]. GM cotton, commercially grown for more than 20 years, made up 80% of the cotton grown with a planting vicinity of 24.21 million hectares in 2017. Among the 14 countries that grew GM cotton in 2017, the top 4 producers have been India (11.40 million hectares), United States (4.58 million), Pakistan (3.00 million hectares) and China (2.78 million). Bt soya beans have been grown in seven international locations considering the fact that they have been added in Brazil in 2013. The planting place of Btaubergine in Bangladesh has reached 2400 ha. Bt sugarcane (expressing Cry1Ab protein) will also be first commercially grown in Brazil in 2018.

When Bt crops have been first planted, target pests had been efficaciously controlled, but with the long-term cultivation of Bt crops, target pests' step by step developed resistance. To prolong the evolution of Bt

resistance, refuge strategies are recommended. The success of such techniques relies upon on three factors: inheritance of the resistance allele must be recessive, resistance allele frequency ought to be low, and considerable non Bt host flowers must be near the Bt crop (ISAAA. 2017). Second-generation Bt crops, that produce two or greater distinct Bt toxins, have additionally been developed and used in target pest resistance management. In some countries, Bt resistance has been delayed with this strategy, whilst others have failed.

Natural refuges can commonly serve as enough refuges. Owing to intercropping with multiple crops, cotton bollworm has been well controlled and Bt resistance efficiently delayed [113]. The effectiveness of natural refuges is influenced by many factors, along with the traits of goal pests, distribution and abundance of host plants, and so on [114]. Although natural refuges are important in delaying Bt resistance in pests, they are no longer as high quality as non-Bt cotton refuges. Field populace monitoring records confirmed that non-recessive resistance increased quicker than recessive resistance. During resistance monitoring in 17 counties and in six provinces in northern China from 2010 to 2013, located that the share of resistance amongst more than 70 0 larvae multiplied from 1% in 2010 to 5.5% in 2013 [115]. This large-scale discipline investigation and simulation modelling of the evolution of Bt resistance of bollworm in northern China, generated extra attention on the enlarge in non-recessive resistant populations. In some countries and regions, owing to the good-sized planting of Bt-transgenic corn, cotton and other crops, the natural refuge of goal pests has disappeared, and the risk of Bt resistance evolution extended dramatically. Fall armyworm (Spodopterafrugiperda) is a major maize pest in Brazil, and migrated to South America [116]. Because of large planting of Bt crops and no herbal refuge, this pest had developed resistance to Bt vegetation [117].

12. Conclusion

Bacillus thuringiensis ((Bt) usually found in soil, water, plants, stored cereals and dead insects. Bt lines produce a broad range of insecticidal toxin proteins active against larvae of very various insect. Currently, due to their importance, greater than 70 classes of Cry genes are described (cry1 the cry70). The area of biotech crops with the insect resistance trait improved by a minimal 1% from 23.1 million hectares in 2016 to 23.3 million hectares in 2017. The most pressing trouble bearing on to the sensible implementation of transgenic plant life in agricultural systems is the attainable for speedy development of insect resistance due to the strong temporal and spatial choice stress of Bt toxins controlled via a single gene. Because of defects in midgut protease activities that affected the activation of Cry1A pro-toxins. Cry1A resistance has been linked to mutations in the principal receptor gene (i.e. in cadherin). And Cry1A toxins, which lack helix a-1 and as a result pass interplay with cadherin, are despite the fact that toxic to the resistant larvae that lack cadherin, without a doubt favors the poreforming mode. Tolerance to Cry1Ac toxin that correlated with an improved immune response related with the production of pro-coagulants that apprehend and form particular aggregates around pathogens or toxins. The danger insect resistance poses to the future use of Bt plant-incorporated protectants have led into emergence of insect resistance management concept. IRM is of received importance as it is said to be the key to sustainable use of the genetically modified Bt crops. A program consisting of moves taken to extend the improvement of insect resistance to pest manipulate measures in goal pest populations or with the aid of practices aimed at reducing the potential for insect pests to turn out to be resistant to a gene be used.

13. Reference

- 1. Devine, G.J. and Furlong, M.J., 2007. Insecticide use: contexts and ecological consequences. *Agriculture and Human values*, 24(3), pp.281-306.
- 2. Hurst, M.R., Jones, S.M., Tan, B. and Jackson, T.A., 2007. Induced expression of the Serratia entomophila Sep proteins shows activity towards the larvae of the New Zealand grass grub Costelytrazealandica. *FEMS microbiology letters*, 275(1), pp.160-167.
- 3. Charles, J.F. and Nielsen-LeRoux, C., 2000. Mosquitocidal bacterial toxins: diversity, mode of action and resistance phenomena. Memorias Do Instituto Oswaldo Cruz, 95, pp.201-206.
- 4. Bowen, D.J., 2000. Novel insecticidal toxins from nematode-symbiotic bacteria. Cellular and Molecular Life Sciences CMLS, 57(5), pp.828-833.
- 5. Bravo, A., Gill, S.S. and Soberon, M., 2007. Mode of action of Bacillus thuringiensis Cry and Cyt toxins and their potential for insect control. *Toxicon*, 49(4), pp.423-435.
- 6. Crickmore, N., 2011. Beyond the spore-past and future developments of Bacillus thuringiensis as a biopesticide. Journal of Applied Microbiology, 101(3), pp.616-619.
- 7. James, C., 2010. Global status of commercialized biotech/GM crops, 2010 (Vol. 44). Ithaca, NY: ISAAA.
- 8. Ferré, J. and Van Rie, J., 2002. Biochemistry and genetics of insect resistance to Bacillus thuringiensis. Annual review of entomology, 47(1), pp.501-533.
- 9. Janmaat, A.F. and Myers, J., 2003. Rapid evolution and the cost of resistance to Bacillus thuringiensis in greenhouse populations of cabbage loopers, Trichoplusiani. Proceedings of the Royal Society of London.

www.iiste.org

Series B: Biological Sciences, 270(1530), pp.2263-2270.

- 10. Tabashnik, B.E., Gassmann, A.J., Crowder, D.W. and Carrière, Y., 2008a. Insect resistance to Bt crops: evidence versus theory. Nature biotechnology, 26(2), p.199.
- 11. Kruger, M., Van Rensburg, J.B.J. and Van den Berg, J., 2009. Perspective on the development of stem borer resistance to Bt maize and refuge compliance at the Vaalharts irrigation scheme in South Africa. Crop protection, 28(8), pp.684-689.
- 12. Storer, N.P., Babcock, J.M., Schlenz, M., Meade, T., Thompson, G.D., Bing, J.W. and Huckaba, R.M., 2010. Discovery and characterization of field resistance to Bt maize: Spodopterafrugiperda (Lepidoptera: Noctuidae) in Puerto Rico. Journal of economic entomology, 103(4), pp.1031-1038.
- Dhurua, S. and Gujar, G.T., 2011. Field-evolved resistance to Bt toxin Cry1Ac in the pink bollworm, Pectinophoragossypiella (Saunders) (Lepidoptera: Gelechiidae), from India. Pest management science, 67(8), pp.898-903.
- 14. Gahan, L.J., Pauchet, Y., Vogel, H. and Heckel, D.G., 2010. An ABC transporter mutation is correlated with insect resistance to Bacillus thuringiensis Cry1Ac toxin. PLoS genetics, 6(12), p.e1001248.
- 15. Baxter, S.W., Badenes-Pérez, F.R., Morrison, A., Vogel, H., Crickmore, N., Kain, W., Wang, P., Heckel, D.G. and Jiggins, C.D., 2011. Parallel evolution of Bacillus thuringiensis toxin resistance in Lepidoptera. Genetics, 189(2), pp.675-679.
- Tabashnik, B.E., Huang, F., Ghimire, M.N., Leonard, B.R., Siegfried, B.D., Rangasamy, M., Yang, Y., Wu, Y., Gahan, L.J., Heckel, D.G. and Bravo, A., 2011. Efficacy of genetically modified Bt toxins against insects with different genetic mechanisms of resistance. Nature biotechnology, 29(12), p.1128.
- 17. Andrews, R.E., Faust, R.M., Wabiko, H., Raymond, K.C. and Bulla, L.A., 1987. The biotechnology of Bacillus thuringiensis. Critical reviews in biotechnology, 6(2), pp.163-232.
- 18. Stahly, D.P., Andrews, R.E. and Yousten, A.A., 1991. The genus Bacillus—insect pathogens. The Prokaryotes: Volume 4: Bacteria: Firmicutes, Cyanobacteria, pp.563-608.
- 19. Hansen, B.M., Damgaard, P.H., Eilenberg, J. and Pedersen, J.C., 1996. Bacillus thuringensis: Ecology and Environmental Effects of Its Use for Microbial Pest Control.
- 20. Ohba, M. and Aizawa, K., 1986. Distribution of Bacillus thuringiensis in soils of Japan. Journal of Invertebrate Pathology, 47(3), pp.277-282.
- 21. Damgaard, P.H., Hansen, B.M., Pedersen, J.C. and Eilenberg, J., 1997. Natural occurrence of Bacillus thuringiensis on cabbage foliage and in insects associated with cabbage crops. Journal of Applied Microbiology, 82(2), pp.253-258.
- 22. Gordon, R.E., 1977. Some taxonomic observations on the genus Bacillus. Biological Regulation of Vectors: The saprophytic and aerobic bacteria and fungi. US DEW pub. no. NIH-77-1180. Washington, DC: Govt Printing Office, pp.67-82.
- 23. Klier, A. and Lecadet, M.M., 1976. Arguments based on hybridization-competition experiments in favor of the in vitro synthesis of sporulation-specific mRNAs by the RNA polymerase of B. thuringiensis. Biochemical and biophysical research communications, 73(2), pp.263-270.
- 24. Kim, H., Lee, D.W., Woo, S.D., Yu, Y.M. and Kang, S.K., 1998. Seasonal distribution and characterization of Bacillus thuringiensis isolated from Seri cultural environments in Korea. The Journal of general and applied microbiology, 44(2), pp.133-138.
- 25. Goldberg, L.J. and Margalit, J., 1977. A bacterial spore demonstrating rapid larvicidal activity against Anopheles sergentii, Uranotaeniaunguiculata, Culex univitattus, Aedes aegypti and Culex pipiens. Mosq. News, 37(3), pp.355-358.
- 26. Prasertphon, S., Areekul, P. and Tanada, Y., 1973. Sporulation of Bacillus thuringiensis in host cadavers. Journal of Invertebrate Pathology, 21(2), pp.205-207.
- 27. Akiba, Y., 1986. Microbial ecology of Bacillus thuringiensis VI. Germination of Bacillus thuringiensis spores in the soil. Applied Entomology and Zoology, 21(1), pp.76-80.
- 28. DeLucca II, A.J., Simonson, J.G. and Larson, A.D., 1981. Bacillus thuringiensis distribution in soils of the United States. Canadian Journal of Microbiology, 27(9), pp.865-870.
- 29. Travers, R.S., Martin, P.A. and Reichelderfer, C.F., 1987. Selective process for efficient isolation of soil Bacillus spp. Appl. Environ. Microbiol., 53(6), pp.1263-1266.
- 30. Martin, P.A. and Travers, R.S., 1989. Worldwide abundance and distribution of Bacillus thuringiensis isolates. Appl. Environ. Microbiol., 55(10), pp.2437-2442.
- 31. Smith, R.A. and Couche, G.A., 1991. The phylloplane as a source of Bacillus thuringiensis variants. Appl. Environ. Microbiol., 57(1), pp.311-315.
- 32. Meadows, M.P., Ellis, D.J., Butt, J., Jarrett, P. and Burges, H.D., 1992. Distribution, frequency, and diversity of Bacillus thuringiensis in an animal feed mill. Appl. Environ. Microbiol., 58(4), pp.1344-1350.
- 33. Meadows, M.P., 1993. Bacillus thuringiensis in the environment: ecology and risk assessment. Bacillus thuringiensis, An environmental biopesticide: Theory and Practice, pp.193-220.

- 34. De Barjac, H. and Bonnefoi, A., 1962. Essai de classification biochimique et sérologique de 24 souchesdeBacillus du typeB. thuringiensis. Entomophaga, 7(1), pp.5-31.
- 35. Krieg, A., Huger, A.M., Langenbruch, G.A. and Schnetter, W., 1983. Bacillus thuringiensis var. tenebrionis, a new pathotype effective against larvae of Coleoptera. ZeitschriftfürangewandteEntomologie.
- 36. Narva, K.E., Payne, J.M., Schwab, G.E., Hickle, L.A., Galasan, T. and Sick, A.J., 1991. Novel Bacillus thuringiensis microbes active against nematodes, and genes encoding novel nematode-active toxins cloned from Bacillus thuringiensis isolates. European Patent Office, EP0462721.
- Crickmore, N., Zeigler, D.R., Feitelson, J., Schnepf, E.S.C.H.E.R.I.C.H.I.A., Van Rie, J., Lereclus, D., Baum, J. and Dean, D.H., 1998. Revision of the nomenclature for the Bacillus thuringiensis pesticidal crystal proteins. Microbiol. Mol. Biol. Rev., 62(3), pp.807-813.
- 38. Schnepf, H.E. and Whiteley, H.R., 1981. Cloning and expression of the Bacillus thuringiensis crystal protein gene in Escherichia coli. Proceedings of the National Academy of Sciences, 78(5), pp.2893-2897.
- 39. Höfte, H. and Whiteley, H.R., 1989. Insecticidal crystal proteins of Bacillus thuringiensis. Microbiology and Molecular Biology Reviews, 53(2), pp.242-255.
- 40. Donovan, W.P., Engleman, J.T., Donovan, J.C., Baum, J.A., Bunkers, G.J., Chi, D.J., Clinton, W.P., English, L., Heck, G.R., Ilagan, O.M. and Krasomil-Osterfeld, K.C., 2006. Discovery and characterization of Sip1A: A novel secreted protein from Bacillus thuringiensis with activity against coleopteran larvae. Applied microbiology and biotechnology, 72(4), pp.713-719.
- 41. Ibrahim, M.A., Griko, N., Junker, M. and Bulla, L.A., 2010. Bacillus thuringiensis: a genomics and proteomics perspective. Bioengineered bugs, 1(1), pp.31-50.
- 42. De Maagd, R.A., Weemen-Hendriks, M., Stiekema, W. and Bosch, D., 2000. Bacillus thuringiensis Delta-Endotoxin Cry1C Domain III Can Function as a Specificity Determinant forSpodopteraexigua in Different, but Not All, Cry1-Cry1C Hybrids. Appl. Environ. Microbiol., 66(4), pp.1559-1563.
- 43. Shelton, A.M., Tang, J.D., Roush, R.T., Metz, T.D. and Earle, E.D., 2000. Field tests on managing resistance to Bt-engineered plants. Nature biotechnology, 18(3), p.339.
- 44. Crickmore, N., Zeigler, D.R., Feitelson, J., Schnepf, E.S.C.H.E.R.I.C.H.I.A., Van Rie, J., Lereclus, D., Baum, J. and Dean, D.H., 1998. Revision of the nomenclature for the Bacillus thuringiensis pesticidal crystal proteins. Microbiol. Mol. Biol. Rev., 62(3), pp.807-813.
- 45. James, C., 2010. Global status of commercialized biotech/GM crops, 2010 (Vol. 44). Ithaca, NY: ISAAA.
- 46. James, C., 2011. Global status of commercialized biotech/GM crops, 2010 (Vol. 44). Ithaca, NY: ISAAA.
- 47. McGaughey, W.H., 1985. Insect resistance to the biological insecticide Bacillus thuringiensis. Science, 229(4709), pp.193-195.
- 48. Liu, Y.B. and Tabashnik, B.E., 1997. Experimental evidence that refuges delay insect adaptation to Bacillus thuringiensis. Proceedings of the Royal Society of London. Series B: Biological Sciences, 264(1381), pp.605-610.
- 49. Tabashnik, B.E., Dennehy, T.J. and Carrière, Y., 2005a. Delayed resistance to transgenic cotton in pink bollworm. Proceedings of the National Academy of Sciences, 102(43), pp.15389-15393.
- 50. Tabashnik, B.E., Gassman, A.J., Crowder, D.W. and Carriere, Y., 2008b. Erratum: Reply to Field-evolved resistance to Bt toxins. Nature Biotechnology, 26(12), p.1383.
- 51. Bourguet, D., 2004. Resistance to Bacillus thuringiensis toxins in the European corn borer: what chance for Bt maize? Physiological Entomology, 29(3), pp.251-256.
- 52. Sanchis, V. and Bourguet, D., 2008. Bacillus thuringiensis: applications in agriculture and insect resistance management. A review. Agronomy for sustainable development, 28(1), pp.11-20.
- 53. Brookes, G. and Barfoot, P., 2010. GM crops: global socio-economic and environmental impacts 1996-2008. Dorchester, UK: PG Economics Ltd.
- 54. Subramanian, A. and Qaim, M., 2010. The impact of Bt cotton on poor households in rural India. The Journal of Development Studies, 46(2), pp.295-311.
- 55. Reed, G.L., Jensen, A.S., Riebe, J., Head, G. and Duan, J.J., 2001. Transgenic Bt potato and conventional insecticides for Colorado potato beetle management: comparative efficacy and non-target impacts. Entomologiaexperimentalis et applicata, 100(1), pp.89-100.
- 56. Dutton, A., Klein, H., Romeis, J. and Bigler, F., 2002. Uptake of Bt-toxin by herbivores feeding on transgenic maize and consequences for the predator Chrysoperlacarnea. Ecological Entomology, 27(4), pp.441-447.
- 57. Faria, C.A., Wäckers, F.L., Pritchard, J., Barrett, D.A. and Turlings, T.C., 2007. High susceptibility of Bt maize to aphids enhances the performance of parasitoids of lepidopteran pests. PLoS One, 2(7), p.e600.
- 58. Lawo, N.C., Wäckers, F.L. and Romeis, J., 2009. Indian Bt cotton varieties do not affect the performance of cotton aphids. PLoS One, 4(3), p.e4804.
- 59. Lu, Y., Wu, K., Jiang, Y., Xia, B., Li, P., Feng, H., Wyckhuys, K.A. and Guo, Y., 2010. Mired bug outbreaks in multiple crops correlated with wide-scale adoption of Bt cotton in China. Science, 328(5982),

pp.1151-1154.

- 60. Pray, C.E., Huang, J., Hu, R. and Rozelle, S., 2002. Five years of Bt cotton in China-the benefits continue. The Plant Journal, 31(4), pp.423-430.
- 61. Zeilinger, A.R., Andow, D.A., Zwahlen, C. and Stotzky, G., 2010. Earthworm populations in a northern US Cornbelt soil are not affected by long-term cultivation of Bt maize expressing Cry1Ab and Cry3Bb1 proteins. Soil Biology and Biochemistry, 42(8), pp.1284-1292.
- 62. Bravo, A., Gill, S.S. and Soberon, M., 2007. Mode of action of Bacillus thuringiensis Cry and Cyt toxins and their potential for insect control. Toxicon, 49(4), pp.423-435.
- 63. Grochulski, P., Masson, L., Borisova, S., Pusztai-Carey, M., Schwartz, J.L., Brousseau, R. and Cygler, M., 1995. Bacillus thuringiensisCrylA (a) Insecticidal Toxin: Crystal Structure and Channel Formation. Journal of molecular biology, 254(3), pp.447-464.
- Zhang, H., Tian, W., Zhao, J., Jin, L., Yang, J., Liu, C., Yang, Y., Wu, S., Wu, K., Cui, J. and Tabashnik, B.E., 2012. Diverse genetic basis of field-evolved resistance to Bt cotton in cotton bollworm from China. Proceedings of the National Academy of Sciences, 109(26), pp.10275-10280.
- 65. Groot, A.T. and Dicke, M., 2001. Transgenic crops in an agro-ecological context: Multitrophic effects of insect-resistant plants. Wageningen Univ., Lab. of Entomology.
- 66. Ferré, J., Van Rie, J. and MacIntosh, S.C., 2003. Insecticidal genetically modified crops and insect resistance management (IRM). In Integration of insect-resistant genetically modified crops within IPM programs (pp. 41-85). Springer, Dordrecht.
- 67. Tabashnik, B.E., 2008c. Delaying insect resistance to transgenic crops. Proceedings of the National Academy of Sciences, 105(49), pp.19029-19030.
- 68. Downes, S., Parker, T.L. and Mahon, R.J., 2009. Frequency of alleles conferring resistance to the Bacillus thuringiensis toxins Cry1Ac and Cry2Ab in Australian populations of Helicoverpapunctigera (Lepidoptera: Noctuidae) from 2002 to 2006. Journal of Economic Entomology, 102(2), pp.733-742.
- 69. Tabashnik, B.E., Patin, A.L., Dennehy, T.J., Liu, Y.B., Carrière, Y., Sims, M.A. and Antilla, L., 2000d. Frequency of resistance to Bacillus thuringiensis in field populations of pink bollworm. Proceedings of the National Academy of Sciences, 97(24), pp.12980-12984.
- Storer, N.P., Babcock, J.M., Schlenz, M., Meade, T., Thompson, G.D., Bing, J.W. and Huckaba, R.M., 2010. Discovery and characterization of field resistance to Bt maize: Spodopterafrugiperda (Lepidoptera: Noctuidae) in Puerto Rico. Journal of economic entomology, 103(4), pp.1031-1038.
- 71. Bagla, P., 2010. Hardy cotton-munching pests are latest blow to GM crops.
- Xin, S., Gu, L., Zhao, N.H., Yin, Y.X., Zhou, L.J., Guo, Y.G. and Wan, L.J., 2012. Smaller sulfur molecules promise better lithium-sulfur batteries. Journal of the American Chemical Society, 134(45), pp.18510-18513.
- 73. Downes, S., Parker, T.L. and Mahon, R.J., 2010. Characteristics of resistance to Bacillus thuringiensis toxin Cry2Ab in a strain of Helicoverpapunctigera (Lepidoptera: Noctuidae) isolated from a field population. Journal of economic entomology, 103(6), pp.2147-2154.
- 74. Jensen, M.N., 2008. First documented case of pest resistance to biotech cotton. UA entomologists have published a report on their discovery of Bt-resistant bollworms in Mississippi and Arkansas. Disponívelem:< http://uanews.org/node/18178>. Acessoem, 10.
- 75. Dennehy, T.J., Unnithan, G., Brink, S.A., Wood, B.D., Carrière, Y., Tabashnik, B., Antilla, L. and Whitlow, M., 2004. Update on pink bollworm resistance to Bt cotton in the Southwest.
- 76. Tabashnik, B.E., Liu, Y.B., Dennehy, T.J., Sims, M.A., Sisterson, M.S., Biggs, R.W. and Carrière, Y., 2002k. Inheritance of resistance to Bt toxin Cry1Ac in a field-derived strain of pink bollworm (Lepidoptera: Gelechiidae). Journal of Economic Entomology, 95(5), pp.1018-1026.
- 77. Zhang, H., Tian, W., Zhao, J., Jin, L., Yang, J., Liu, C., Yang, Y., Wu, S., Wu, K., Cui, J. and Tabashnik, B.E., 2012. Diverse genetic basis of field-evolved resistance to Bt cotton in cotton bollworm from China. Proceedings of the National Academy of Sciences, 109(26), pp.10275-10280.
- 78. Downes, S., Parker, T.L. and Mahon, R.J., 2010. Characteristics of resistance to Bacillus thuringiensis toxin Cry2Ab in a strain of Helicoverpapunctigera (Lepidoptera: Noctuidae) isolated from a field population. Journal of economic entomology, 103(6), pp.2147-2154.
- 79. Santos-Amaya, O.F., Tavares, C.S., Monteiro, H.M., Teixeira, T.P., Guedes, R.N., Alves, A.P. and Pereira, E.J., 2016. Genetic basis of Cry1F resistance in two Brazilian populations of fall armyworm, Spodopterafrugiperda. Crop Protection, 81, pp.154-162.
- 80. Gassmann, A.J., Petzold-Maxwell, J.L., Keweshan, R.S. and Dunbar, M.W., 2011. Field-evolved resistance to Bt maize by western corn rootworm. PloS one, 6(7), p.e22629.
- Farias, J.R., Andow, D.A., Horikoshi, R.J., Sorgatto, R.J., Santos, A.C.D. and Omoto, C., 2016. Dominance of Cry1F resistance in Spodopterafrugiperda (Lepidoptera: Noctuidae) on TC1507 Bt maize in Brazil. Pest management science, 72(5), pp.974-979.

- Jakka, S.R., Gong, L., Hasler, J., Banerjee, R., Sheets, J.J., Narva, K., Blanco, C.A. and Jurat-Fuentes, J.L., 2015. Field-evolved Mode 1 fall armyworm resistance to Bt corn associated with reduced Cry1Fa toxin binding and midgut alkaline phosphatase expression. Applied and Environmental Microbiology, pp.AEM-02871.
- 83. Monnerat, R., Martins, E., Macedo, C., Queiroz, P., Praça, L., Soares, C.M., Moreira, H., Grisi, I., Silva, J., Soberon, M. and Bravo, A., 2015. Evidence of field-evolved resistance of Spodopterafrugiperda to Bt corn expressing Cry1F in Brazil that is still sensitive to modified Bt toxins. PLoS one, 10(4), p.e0119544.
- 84. Gunning, R.V., Dang, H.T., Kemp, F.C., Nicholson, I.C. and Moores, G.D., 2005a. New resistance mechanism in Helicoverpaarmigera threatens transgenic crops expressing Bacillus thuringiensis Cry1Ac toxin. Appl. Environ. Microbiol., 71(5), pp.2558-2563.
- 85. Gunning, R.V., Dang, H.T., Kemp, F.C., Nicholson, I.C. and Moores, G.D., 2005b. New resistance mechanism in Helicoverpaarmigera threatens transgenic crops expressing Bacillus thuringiensis Cry1Ac toxin. Appl. Environ. Microbiol., 71(5), pp.2558-2563.
- 86. Gunning, R.V., Dang, H.T., Kemp, F.C., Nicholson, I.C. and Moores, G.D., 2005c. New resistance mechanism in Helicoverpaarmigera threatens transgenic crops expressing Bacillus thuringiensis Cry1Ac toxin. Appl. Environ. Microbiol., 71(5), pp.2558-2563.
- 87. Tabashnik, B.E., Gassman, A.J., Crowder, D.W. and Carriere, Y., 2008b. Erratum: Reply to Field-evolved resistance to Bt toxins. Nature Biotechnology, 26(12), p.1383.
- 88. Onstad, D.W. ed., 2013. Insect resistance management: biology, economics, and prediction. Academic Press.
- 89. Tabashnik, B.E., Patin, A.L., Dennehy, T.J., Liu, Y.B., Carrière, Y., Sims, M.A. and Antilla, L., 2000d. Frequency of resistance to Bacillus thuringiensis in field populations of pink bollworm. Proceedings of the National Academy of Sciences, 97(24), pp.12980-12984.
- Blanco, C.A., Chiaravalle, W., Dalla-Rizza, M., Farias, J.R., García-Degano, M.F., Gastaminza, G., Mota-Sánchez, D., Murúa, M.G., Omoto, C., Pieralisi, B.K. and Rodríguez, J., 2016. Current situation of pests targeted by Bt crops in Latin America. Current opinion in insect science, 15, pp.131-138.
- 91. Tabashnik, B.E., Patin, A.L., Dennehy, T.J., Liu, Y.B., Carrière, Y., Sims, M.A. and Antilla, L., 2000d. Frequency of resistance to Bacillus thuringiensis in field populations of pink bollworm. Proceedings of the National Academy of Sciences, 97(24), pp.12980-12984.
- 92. Tabashnik, B.E., 1994f. Evolution of resistance to Bacillus thuringiensis. Annual review of entomology, 39(1), pp.47-79.
- 93. Tabashnik, B.E., Gassmann, A.J., Crowder, D.W. and Carrière, Y., 2008a. Insect resistance to Bt crops: evidence versus theory. Nature biotechnology, 26(2), p.199.
- 94. Tabashnik, B.E., Cushing, N.L. and Johnson, M.W., 1987g. Diamondback moth (Lepidoptera: Plutellidae) resistance to insecticides in Hawaii: intra-island variation and cross-resistance. Journal of Economic Entomology, 80(6), pp.1091-1099.
- 95. Tabashnik, B.E., 1994f. Evolution of resistance to Bacillus thuringiensis. Annual review of entomology, 39(1), pp.47-79.
- Hutchison, W.D., Burkness, E.C., Mitchell, P.D., Moon, R.D., Leslie, T.W., Fleischer, S.J., Abrahamson, M., Hamilton, K.L., Steffey, K.L., Gray, M.E. and Hellmich, R.L., 2010. Areawide suppression of European corn borer with Bt maize reaps savings to non-Bt maize growers. Science, 330(6001), pp.222-225.
- 97. Gould, F., 1998. Sustainability of transgenic insecticidal cultivars: integrating pest genetics and ecology. Annual review of entomology, 43(1), pp.701-726.
- 98. Tabashnik, B.E., 2008c. Delaying insect resistance to transgenic crops. Proceedings of the National Academy of Sciences, 105(49), pp.19029-19030.
- 99. Georghiou, G.P. and Taylor, C.E., 1977. Genetic and biological influences in the evolution of insecticide resistance. Journal of economic entomology, 70(3), pp.319-323.
- 100. Tabashnik, B.E. and Croft, B.A., 1982h. Managing pesticide resistance in crop-arthropod complexes: interactions between biological and operational factors. Environmental Entomology, 11(6), pp.1137-1144.
- 101. EPA, 1998. The Environmental Protection Agency's White Paper on Bt Plant-Pesticide Resistance Management.
- 102. Tabashnik, B.E., Gould, F. and Carrière, Y., 2004j. Delaying evolution of insect resistance to transgenic crops by decreasing dominance and heritability. Journal of evolutionary biology, 17(4), pp.904-912.
- 103. Tabashnik, B.E., Van Rensburg, J.B.J. and Carrière, Y., 2009j. Field-evolved insect resistance to Bt crops: definition, theory, and data. Journal of economic entomology, 102(6), pp.2011-2025.
- 104. Yu, S.E., 2008. Insecticide resistance. The toxicology and biochemistry of insecticides, 201, p.230.
- 105. Tabashnik, B.E., Dennehy, T.J. and Carrière, Y., 2005a. Delayed resistance to transgenic cotton in pink bollworm. Proceedings of the National Academy of Sciences, 102(43), pp.15389-15393.
- 106. Tabashnik, B.E., Gassman, A.J., Crowder, D.W. and Carriere, Y., 2008b. Erratum: Reply to Field-evolved

www.iiste.org

resistance to Bt toxins. Nature Biotechnology, 26(12), p.1383.

- 107. Gould, F., 1998. Sustainability of transgenic insecticidal cultivars: integrating pest genetics and ecology. Annual review of entomology, 43(1), pp.701-726.
- 108. Gould, F., 1998. Sustainability of transgenic insecticidal cultivars: integrating pest genetics and ecology. Annual review of entomology, 43(1), pp.701-726.
- 109. Tabashnik, B.E., Gould, F. and Carrière, Y., 2004j. Delaying evolution of insect resistance to transgenic crops by decreasing dominance and heritability. Journal of evolutionary biology, 17(4), pp.904-912.
- 110. Shelton, A.M., Tang, J.D., Roush, R.T., Metz, T.D. and Earle, E.D., 2000. Field tests on managing resistance to Bt-engineered plants. Nature biotechnology, 18(3), p.339.
- 111. Krattiger, A.F., 1997. Insect resistance in crops: a case study of Bacillus thuringiensis (Bt) and its transfer to developing countries. ISAAA Briefs no. 2.
- 112. Briefs, I.S.A.A.A., 2017. Global Status of Commercialized Biotech/GM Crops in 2017: Biotech crop adoption surges as economic benefits accumulate in 22 years.
- 113. Wu, K., 2007. Monitoring and management strategy for Helicoverpaarmigera resistance to Bt cotton in China. Journal of Invertebrate Pathology, 95(3), pp.220-223.
- 114. Li,Y., Gao, Y. and Wu, K., 2017. Function and effectiveness of natural refuge in IRM strategies for Bt crops. Current opinion in insect science, 21, pp.1-6.
- 115. Jin, L., Zhang, H., Lu, Y., Yang, Y., Wu, K., Tabashnik, B.E. and Wu, Y., 2015. Large-scale test of the natural refuge strategy for delaying insect resistance to transgenic Bt crops. Nature biotechnology, 33(2), p.169.
- 116. Blanco, C.A., Chiaravalle, W., Dalla-Rizza, M., Farias, J.R., García-Degano, M.F., Gastaminza, G., Mota-Sánchez, D., Murúa, M.G., Omoto, C., Pieralisi, B.K. and Rodríguez, J., 2016. Current situation of pests targeted by Bt crops in Latin America. Current opinion in insect science, 15, pp.131-138.
- 117. Fatoretto, J.C., Michel, A.P., Silva Filho, M.C. and Silva, N., 2017. Adaptive potential of fall armyworm (Lepidoptera: Noctuidae) limits Bt trait durability in Brazil. Journal of Integrated Pest Management, 8(1), p.17.