Effects of Replacement of Formulated Concentrate Mix with Cowpea (Vigna Unguiculata) Hay on Feed Utilization, Milk and Milk Composition of Lactating Horro Bred Cows Fed Natural Grass Hay

*Tesfaye Mediksa Sisay Ishetu Habtamu Abera Tesfaye Marsha Bako Agricultural Research Center, P.O.Box 03, West Shoa, Bako, Ethiopia

Abstract

The experiment was conducted at Bako agricultural research center with an objective to evaluate the replacement effect of formulated concentrate mix with cowpea hay in the daily ration of lactating Horro cows fed natural grass hay. Five cows of same milk yield, body weight, age of lactation, but differing parities were arranged in 5x5 Latin square design. The animals were provided with natural grass hay based diet adlibitum and supplemented with cowpea hay 0 % (T1), 25 % (T2), 50% (T3) 75% (T4), 100% (T5) to replace concentrate mix. Results of chemical analysis of the experimental feeds indicated that cowpea hay had comparable nutritive value with concentrate mix. The daily dry matter (DM) and crude protien (CP) intake were significantly (P<0.05) differ among the treatments with the highest intake observed when cows were fed 50% cowpea hay (T3). Apparent DM digestibility of T3 (60.65%) was higher (P<0.001) than T5 (47.18%). The milk yield were significant differences among the dietary treatments with lower mean milk yield recorded in T4 and T5 as compared to T1, T2 and T3. This implies that cowpea hay can replace up to 50% concentrate mix without any significant reduction in milk yield. Therefore, cowpea hay can be replace a concentrate diet up to 50% of replacement without significant reduction in milk yield and live weight of lactating cows fed a basal diet of natural grass hay.

Keywords: Digestibility, Local breed, Intake and Milk quality

1. Introduction

In developing countries livestock sector is highly dynamic, to meet rapidly increasing demand for livestock products. This demand is largely driven by human population growth, income growth, urbanization and the production response in different livestock systems. The main constraint facing small scale dairy farmers in smallholder mixed farming, pastoral and agro pastoral production systems across East Africa is the inability to provide sufficient quantity and quality feeds to their livestock on a consistent basis (Hall et al 2008).

The major feed resources in Ethiopia for ruminants are natural pasture and crop residues, which are categorized as poor quality roughage with low intake (Berhanu et al 2009), due to their tough texture, poor digestibility and nutrient deficiency (Mupangwa et al 2002). Moreover, the importance of natural pasture as source of feed resource is gradually declining as a result of the expansion of crop production, redistribution of grazing lands to the landless and land degradation (Mulat 2006).

Protein intake is improved by both the addition of a higher protein source feed and by increasing the availability of protein through increased digestibility of the lower quality forage. The use of industrial byproducts of oil crops as supplement on low quality roughages are very expensive and unaffordable for rural farmer, so as alternative solution forage legumes is another option as source of protein. Improving the use and nutritional quality of natural grass hay by supplementation of forage legumes hay is important to enhancing dairy cattle productivity.

Cowpea (*Vigna unguiculata*) is an important component in mixed systems and is valued for its potential to produce high levels of hay/fodder for livestock. Studies indicated that cowpea hay addition improves nutrient supply and growth of livestock over the use of low quality forages alone but degree of weight change varies relative to total nutrient supply (Baloyi et al 2008). One benefit of the use of cowpea hay as a supplement is the provision of nitrogen to the rumen microbes, allowing them to improve utilization of the low quality forage.

Therefore the objective of this study was to determine the amount of cowpea hay that can replace the recommended amount of formulated concentrate mix on voluntary feed intake, feed conversion ratio and milk yield and composition of lactating Horro cows fed natural grass hay as basal diet.

2. Materials and Methods

2.1. Description of the Study Area

BARC is located in Oromia Regional State West Shoa zone at about 257 km from the capital city Addis Ababa on the way to Nekmete town. The centre is located at 8 km from Bako town. The altitude of the research centre is 1650 masl and lies at about 09°6'N latitude and 37°09'E longitude.

2.2. Experimental Animals and Management

A total of five Horro breed cows were used for the experiment. Experimental cows with similar lactation performance, same early stage of lactation, similar body weight, but with different parities were selected from the total dairy herd available in BARC. All cows were weighed and drenched with broad-spectrum anti-helminthics (Albendazole 500 mg) prior the commencement of the experiment. The calves were separated from their dams five days after parturition and reared according to the standard calf rearing procedures of the research centre. The cows were placed in an individual pen in a well-ventilated barn with concrete floor and appropriate drainage slope and gutters and stall-fed. The cows were hand-milked twice daily at approximately 12-hour intervals in milking room.

2.3. Feed Preparation and Feeding

Cowpea (*Vigna unguiculata*) and natural grass hay were harvested at appropriate stage and dried, chopped and stored under a hay shade and used throughout the experimental period. The basal feed offer was adjusted daily by allowing 20% of refusal from previous day's intake. The quantity of concentrate mix offered daily was at the rate of 0.5 kg/l of milk produced by each cow and offered with equal portions during the morning and evening milking time, respectively. The amounts of cowpea given were calculated depend on the amount of CP in the concentrate diet or isonitrogeneous. Representative and composite samples of all experimental feeds were taken for laboratory analysis.

2.4. Experimental Design, Treatments and Measurements

At the beginning of the experiment, five cows were randomly assigned in a switch over 5X5 Latin square design. There were five periods each consisting 30 days. During the first 15 days of each period, animals were acclimated to the experimental diet and the remaining 15 days were used to collect data. Hence, the experiments took 150 days; being started in December 2013 and finished in April 2014. The experimental animals were initially randomly allotted to one of the five dietary treatments given below. The concentrate mix is (49.5%) maize grain + 49.5% noug seed cake + 1% salt). Treatments were:

T1: Concentrate mix (100%) (0.5 kg/l of milk) + Natural grass hay ad libitum

T2: Concentrate mix (75%) + Cowpea hay (25%) + Natural grass hay ad libitum

T3: Concentrate mix (50%) + Cowpea hay (50%) + Natural grass hay ad libitum

T4: Concentrate mix (25%) + cowpea hay (75%) + Natural grass hay ad libitum

T5: Cowpea hay (100%) + Natural grass hay *ad libitum*

The basal feed was offered *ad libitum* at a 20% refusal rate and the offer was adjusted every four days. The quantity of concentrate mix offered daily was at the rate of 0.5 kg/l of milk produced by each cow and it was offered with equal portions during the morning and evening milking. Adjustments for concentrate offer was made at the end of each period and for each treatment based on the actual milk produced. The amounts of cowpea hay given was depending on the percentage of crude protein in the concentrate feed and equivalent CP contents were adjusted depending on the CP in the formulated concentrate mix and CP in the cowpea hay. Feed offered and refused was measured and recorded for each cow to determine daily feed and nutrient intake.

The daily milk yield data of individual cows was taken using a Salter balance. About 100 ml milk sample in the morning and afternoon was taken twice every week during the experiment from each cow into a glass measuring cylinder (100ml capacity) after the milk was thoroughly and gently mixed. Body weight was recorded for two consecutive days at the beginning and end of each experiment period for each treatment to monitor body weight change that may occur as a result of dietary treatments.

2.5. Apparent Digestibility

Apparent digestibility of the diet used in each treatment was determined using total feacal collection methods for a period of 5 consecutive days at each period. Farm personnel were assigned around the clock to scoop facess into plastic buckets as soon as the animals defecated. Urine contamination was minimized by frequent washing of the concrete floor with high pressure running water using a plastic water tube. Individual cow's faeces were weighed every morning before 08:00 hours and before fresh feeds were given to the animals. After weighing, the faeces from each cow were thoroughly mixed and a sample was taken and placed in polyethylene bag. Composite samples of about 1% of the daily collected fecal samples were mixed and stored as one sample in a deep freezer (-20 °C) until the end of the collection period. At the end of the collection period, the 5 days pooled samples were subsequently thawed and mixed thoroughly and two subsamples taken. One sample for estimating DM was oven dried at 105°C for 24 hours, while the other sample was oven dried at 65°C for 72 hours, ground to pass a 1mm sieve and stored in sample bottles at room temperature. Composite samples of natural grass hay, cowpea hay, concentrate mixture and faecal DM output were analysed to determine DM, OM, N, NDF, and ADF digestibility.

2.6. Invitro Organic Matter Digestibility

The two stage rumen inoculums-pepsin method of Tilley and Terry (1963) were used to determine IVOMD. Rumen liquor was collected from ruminally festulated steers and transported to the laboratory using thermos flasks that had been pre-warmed to 39 °C. Rumen liquor was taken in the morning before animals are offered feed. A duplicate sample of 0.5 g of each were incubated with 30 ml of rumen liquor and a buffer in 100 ml test tube in water bath at 39 °C for a period of 48 hour for microbial digestion followed by another 48 hour for enzyme digestion with acid pepsin solution. Blank samples containing buffered rumen fluid were incubated in duplicates for adjustment.

Natural grass hay and cowpea hay samples were taken directly from the store of hay every two weeks after the hay chopped to represent the actual feed consumed by the cows. Samples of concentrate were taken from total concentrate mix. Similarly, feed refusals samples were taken four times per week for two weeks for each treatment and composited for each treatment from which sub-sample was taken for analysis per treatment. Partially dried samples were ground using Cyclo-Tec mills to pass 1 mm sieve size for proximate, detergent, and *invitro* digestibility analysis and kept at room temperature in sealed plastic bags until they were used for analysis. The milk samples were composited per cow and per treatment and two times samples were taken per period for chemical analysis.

All samples of feed offered and refusals and faeces were analyzed for DM, ash, N (Kjeldahl-N) according to AOAC (1990). Organic matter (OM) was determined as 100-ash. Neutral detergent fiber (NDF), acid detergent fiber (ADF), and acid detergent lignin (ADL) were determined by the methods of Van Soest and Robertson (1985). Invitro organic matter digestibility of feed offered and refusal was determined using the procedures outlined by Tilley and Terry (1963). The milk samples were used to determine percentage fat, protein and solid not fat (SNF) by Ultrasonic Ekomilk Analyzer (30 w Bulteh 2000, Bulgaria), which have the capacity to measure 20 - 25 samples per hour. Calcium and phosphorous content of the offered feeds were analysed by atomic absorption spectrophotometry and colorimetry (AOAC 1995) respectively.

2.7. **Statistical Analysis**

Voluntary DM and nutrient intakes, live weight change, milk yield and compositions, and digestibility were subjected to GLM procedure for Latin Square Design using Statistical Analysis System (SAS 2002) and Regression analysis was done with excel program in Microsoft office 2010. Treatment means were separated using Least Significant Difference (LSD). The models used for the analysis of data were: $Yijk = \mu + Ci + Pj + Tk$ + Eijk, Where; μ = Overall mean; Ci = Cow effect (parity); Pj= Period effect; Tk = Treatment effect; Eijk = Experimental error

3. **Results and discussion**

90.64

89.2

92.00

Cowpea hay

Maize grain

NSC

Chemical Composition of Experimental Feeds 3.1.

89.76

89.00

98.3

21.03

8.4

31.7

The DM content was almost similar for all ingredients used in the present study. The OM content was relatively higher in maize grain, followed by the concentrate mix and least in natural grass hay. The neutral detergent fiber concentration showed much variation with the highest value recorded for the natural grass hay followed by cowpea hay and the concentrate mix, respectively.

experimental f	eeds (% f	or DM an	nd %DM f	for other	chemical	compos	sition values)		01	
Feeds offered	DM	ОМ	СР	NDF	ADF	ADL	EME (MJ Kg ⁻¹ DM)	IVDMD	Ca	Р
NGH	92.62	88.4	11.72	72.46	48.68	6.32	7.98	49.90	0.12	0.99

31.42

2.40

29.8

5.4

10

-

9.67

15.6

11.1

72.9

97.50

69.20

1.03

0.02

0.35

0.22

0.92

0.83

47.38

5.6

32.3

Table 3: Chemical composition, in-vitro dry matter digestibility and metabolizable energy conte	nt of
experimental feeds (% for DM and %DM for other chemical composition values)	

Concentrate	92.74	94.85	25.27	32.67	17.13	2.10	12.2	70.18	0.28	1.60
EME= Estima	ted Metabo	lisable En	ergy (0.01	6*DOMI	DM); NGI	H=Natura	al Grass H	lay; NSC= No	ug Seed	Cake
The s	upplement	s (concenti	ate mix a	nd Cowpe	ea hay) ha	we the h	igher CP	and lower ND	F concen	trations
relative to nat	ural grass	hay. The	low level	s of NDF	F in both	supplem	nents are	indicative of h	nigh cell	soluble
matter. The A	ADF fraction	on in cow	pea hay v	was sligh	tly highe	r than tl	nat observ	ved for concer	ntrate m	ix. The
IVDMD of co										
than the mean			•	,			-		-	•
greater than th		1	1	· /	1	0	· ·	/ (
								the hay makin		
present trial.			-	•					-	· ·
supplements u							hus, there	e is an enormo	ous poter	ntial for
cowpea hay to	be used as	a supplem	ent to low	quality t	basal feed	s.				

3.2. Dry Matter and Nutrients Intakes

Dietary treatments were significantly (P < 0.05) affected feed intakes of the cows. Accordingly, replacement of concentrate with cowpea hay at a rate of 50% had significantly (P < 0.05) increased total DM intake over those cows, which have received cowpea hay at other rate of replacement.

Table 2. Feed intake of Horro cows fed ad libitum of natural grass hay and supplemented with cowpea hay as a partial replacement to concentrate mix.

Parameters			Treatments				
	T1	T2	T3	T4	T5	SEM	SL
Dry matter intake							
Total DM (kg/d)	5.53 ^{ab}	5.49 ^{ab}	6.0 ^a	5.38 ^{ab}	4.86 ^b	0.36	0.03
DMI (% BW)	2.64	2.63	2.91	2.61	2.43	0.21	ns
Nutrient intake							
OM (kg/d)	5.07 ^{ab}	5.03 ^{ab}	5.51 ^a	4.88 ^{ab}	4.37 ^b	0.35	0.04
CP (kg/d)	0.81 ^{ab}	0.81 ^{ab}	0.8965ª	0.78^{ab}	0.64 ^b	0.06	0.03
ME (MJ/d)	36.06	40.24	40.028	44.85	40.64	3.83	ns
NDF (kg/d)	3.20	3.61	3.32	3.75	3.77	0.35	ns
ADF (kg/d)	2.38	2.32	2.5301	2.29	2.21	0.16	ns
ADL (kg/d)	0.33	0.32	0.35	0.30	0.29	0.024	ns

^{*a-c*}means within rows having different superscript are significantly different at; (*) = P < 0.05; SL = significance level; SEM = standard error of mean; ns = not significant

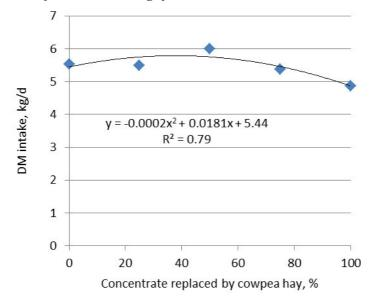


Figure 1. Effect of level of cowpea hay in the diet of total dry matter intake

Treatment effects on crude protein intake (CPI) were found to be significant (P<0.05) among the 50% cowpea hay supplemented and 100% cowpea hay supplemented group. Increasing levels of cowpea hay in the total diet didn't result in a significantly (P>0.05) higher level of CPI though; the overall CPI is much higher than the projected CP requirement (ARC 1990). The CPI was larger than expected to meet the CP requirement of the cows for both the observed (2.95kg d⁻¹) and the projected (8-10 lit/day) (ARC 1990) milk yield. In general, the improved CPI with cowpea hay -supplemented groups T3 (50% cowpea hay replaced) might have been attributed to the combined effect of cowpea hay with the concentrate mix.

As a rule of thumb, addition of forage legume to low nitrogen content basal diet will increase the nitrogen content of the total diet, which in turn is likely to increase feed intake and the rate of degradation of the basal diet in the rumen (Topps 1997). This, therefore, explains why forage supplementation has increased total DM intake for natural grass hay based treatments comparable to the control diet (T1) in the present trial without significantly (P>0.05) reducing the basal feed intake. The numerically increased DMI obtained for T3 might have arisen from the more balanced intakes of both CP and ME that have led to a more efficient utilization of the fibre in the total diet. This is in agreement with other studies (Mpairwe 1998).

The highest MEI (44.85 MJ/head/day) obtained for 50% cowpea hay replacement of concentrate mix is far from the estimated daily ME (97.6 MJ/head/day) requirement of lactating cows weighing 400 kg and producing 8-10 kg milk of 4.5% butter fat (ARC 1990). Total ME intake across all the treatments were sufficient to meet the daily requirement for ME of cows with a mean daily milk yield of 2.95 kg in the present trial.

Metabolisable energy intake either among the cowpea hay supplemented group, or when this group was compared with the control was found to be non-significant (P>0.05) for all dietary treatments considered. Mpairwe (1998) reported that lactating crossbred cows were found to optimize their energy intakes and OM digestibility when a forage legume (Lablab) was supplemented to a basal diet of oat-vetch and maize-lablab basal diet at a modest level of wheat bran supplementation than when the concentrate alone was offered.

3.3. Apparent Dry Matter and Nutrient Digestibility

Table **3.** Effect of cowpea hay replacement of a concentrate mix on mean daily Apparent DMD, CPD, OMD, NDFD and ADFD of experimental cows fed ad libitum natural grass hay

Apparent		<u>j</u>	,	- significance			
digestibility (%)	T1	T2	Т3	T4	T5	SEM	SL
DM	56.46 ^a	57.06 ^a	60.65 ^a	54.43 ^{ab}	47.18 ^b	2.75	0.04
СР	64.02 ^a	62.34 ^{ab}	65.40 ^a	59.22 ^{ab}	50.61 ^b	3.05	0.03
OM	59.58ª	59.86ª	62.87 ^a	57.03 ^{ab}	49.86 ^b	2.79	0.02
NDF	46.94	54.31	49.63	51.78	49.96	3.71	ns
ADF	49.74 ^{ab}	47.57 ^{ab}	49.74 ^a	44.82 ^{ab}	43.01 ^a	2.89	0.01

a-cmeans within rows having different superscript are significantly different at; (*) = P < 0.05; SL = significance

level; SEM = *standard error of mean; ns* = *not significant*

Total DM intake tended to be significant (P<0.05) for T3, when compared to T5 dietary treatments. However, increasing level of cowpea hay seems to have significantly (P<0.01) increased DM intake only up to T3. Thus, a tendency for increased ADMD was observed with replacement by cowpea hay from 25% to 50%. However, further increase in the quantity of cowpea hay replacement from 50% to 75% was not accompanied with numerical improvement in ADMD. Thus, apparent DM digestibility of the total diet was observed to be more optimized when cowpea hay was included at the rate of 50% replacement, without any significant (P>0.05) reduction in the basal feed intake. Therefore, cowpea hay at those levels of concentrate replacement can fairly be compared with the concentrate mix (control) as a supplement to low quality basal roughages without any significant reduction (P>0.05) and substitution effect on basal feed intake. Pathak (2005), in his review, reported ADMD of 48.6% for 3% urea treated wheat straw supplemented with a concentrate mix and a small amount of green forage legume for local cows. The differences could also be attributed to the negative relationship arising as a result of the difference between the amount consumed and digestibility (Chilliard et al 1995).

Treatment effects on CP digestibility coefficient were found to be significant (P<0.05) between the 50% cowpea hay supplemented groups and 100% cowpea Hay supplemented group. CP digestibility was optimized at 50% of cowpea hay replacement. The absence of significant difference (P>0.05) with the control for both CPI and digestibility could lead to a definitive conclusion that cowpea hay could partially replace a concentrate mix in the present trial.

The mean CP digestibility (65.4%) observed in the present study could safely be compared to the mean CP digestibility of 71.5% reported by Mpairwe (1998) for crossbred cows fed low quality basal diets and supplemented with graded levels of lablab hay and wheat bran. In all cases, the variations were assumed to have occurred from the difference in the type and quality of concentrates/forage legumes used as supplements, breed and/or species of the particular animal used in the experiment and the quality of the basal roughage used.

Dietary treatments had significant (P<0.01) effect on apparent acid detergent fibre digestibility (AADFD). Similar finding has also been reported by Bareeba and McClure (1996) in which AADFD digestibility was 42.8% for urea treated maize stover supplemented with 20% alfalfa. In this experiment too, higher levels of cell wall (ADF) digestibility were optimized when the basal material was supplemented with a moderate level of (50%) concentrate replacement.

3.4. Milk Yield and Composition

Milk yield seemed to have declined with an increase in cowpea hay proportion in the total ration. However milk yield is pick at 50% replacement of concentrate mix and also there is no beneficial advantage of increasing cowpea hay in the total ration beyond 50%. There was no significant difference (P>0.05) in daily milk yield between the control and the cowpea hay supplemented group up to 50% level of cowpea hay replacement. The observed lack of difference for milk yield and quality between the control and cowpea hay supplemented groups up to 50% provides sufficient evidence to accept of this study that cowpea hay can partially replace a concentrate mix without any significant reduction in milk yield and quality.

Treatment effects were also non-significant (P>0.05) for milk fat, milk protein, and solids not fat. The value of milk protein is high due to the amount of protein intake. The value of milk fat is also high because of the amount of roughage intake is high since roughage and milk fat has positive correlation. The high level of fat reported in this study (Table 4) compared to other studies for poor quality basal feeds supplemented with forage

legumes (Mpairwe 1998) were probably associated with higher and better utilization of dietary fibre (Table 2) from which the precursor for mammary lipid synthesis is derived (Susmel et al 1995).

Table 4. Milk yield and composition, and Live Weight Change of lactating Horro cows fed natural grass hay and supplemented with different proportions of cowpea hay as a replacement to concentrate mix

Treatments							
Parameters	T1	T2	T3	T4	T5	SEM	SL
Milk yield (kg/d)	3.16 ^{ab}	3.08 ^{abc}	3.31 ^a	2.75 ^{bc}	2.43°	0.17	*
Milk fat (%)	6.22	6.68	6.11	6.12	6.08	0.29	Ns
Milk Protein (%)	3.35	3.61	3.69	3.49	3.60	0.11	Ns
SNF (%)	9.27	8.64	8.85	8.62	8.66	0.295	Ns
Live weight change g/day)	-58.6	-54.435	-53.58	-52.065	-48.75	5.755	Ns

^{*a*-*c*}means within rows having different superscript are significantly different at; (*) = P < 0.05; SL = significance level; SEM = standard error of mean; ns = not significant

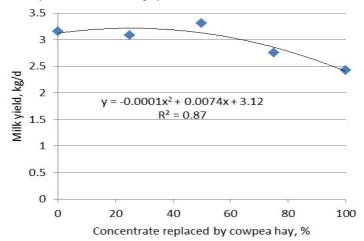


Figure 2. Effect of level of cowpea hay in the diet on milk yield of Horro breed

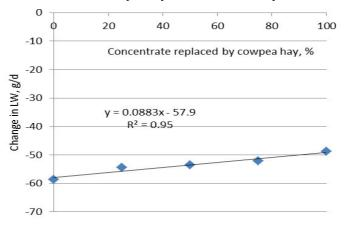


Figure 3. Effect of level of cowpea hay in the diet on live weight change of Horro breed

3.5. Mean Daily Live Weight Change

Daily mean live weight change of cows on the different treatments is given in Table 4 and Figure 3. Live weight loss was numerically lower in cows on T3 (50% replacement) compared to those cows maintained on T1 and T2. According to Mukassa-Mugerwa (1989), lactating cows will probably lose weight after calving, but weight loss should be minimized through good feeding to allow them to start cycling again to allow annual calving. During the early lactation (first three months after calving) all cows in the current study lost body weight, with a declining trend with advance in lactation.

The variation in live weight change with previous researchers could be explained by the difference in the stage of lactation and genetic potential of the animals used in the experiments, the quality of the basal feeds used and the quality and quantity of supplements used in the respective cases. Garnsworthy (1997) noted that cows in early lactation and those of higher genetic merits partition energy towards milk production at the

expense of body fat reserve. This author further noted that cows normally lose 0.5-1.0 kg of body weight each day for the first eight weeks of lactation and this is mostly body fat. Therefore, increased energy intakes at this stage of lactation is expected to result in further increases in milk yield, if the cow's genetic potential has not been reached and/or a reduction in the daily amount of body fat mobilized.

Cows on all dietary treatments in the present study were losing body weight progressively during the first period of the lactation cycle, which can be solely attributed to peak lactations. Cows were still losing body weight after the first period of the lactation cycle, but with a generally declining trend. However, improvements in body weight condition of cows have also been observed for all dietary treatments during the last period of the lactation cycle, all of which could probably be associated with availability of more nutrients in the form of protein and energy from the complete ration. Furthermore, the decreased milk yield during this period must have also contributed to a more diversion of the available nutrients to body fat depositions. Taddele et al (2005) reported a non-significant difference between dietary treatments for milk yield of Boran cows maintained on low quality basal diet (teff straw) supplemented with graded levels of lablab hay replacing a concentrate mix.

4. Conclusion and Recommendations

The results of the present study lead to acceptance of the fact that dry season feeding strategy using high protein farmer-grown cowpea hay in association with natural grass hay can be a significant intervention in a small scale dairy farm. From the present study, it can be concluded that cowpea hay can be replace a concentrate diet up to 50% of replacement without significant reduction in milk yield and live weight conditions of lactating Horro breed cows fed a basal diet of natural grass hay.

5. Acknowledgement

The financial support of Oromia Agricultural Research Institute is gratefully acknowledged. The authors are also grateful to Animal Farm Team member of Bako Agricultural Research Center for facilitating different supports required during the conduct of the research work.

6. References

- ARC 1990 (Agricultural Research Council) The nutrient requirement of ruminant livestock. Common Wealth Agricultural Bureaux. Slough, England. UK.
- AOAC 1995 (Association of Official Analytical Chemists) Official Methods of Analysis. pp. 5-13. (16th edition), Washington DC, USA
- AOAC 1990 (Association of Analytical Chemists) Official methods of Analysis.15th edition. AOAC Inc, Arlington, Virginia, USA.
- **Baloyi, J.J., N.T. Ngongoni, and H. Hamudikuwanda 2008** The effect of feeding forage legumes as nitrogen supplement on growth performance of sheep. Tropical Animal Health and Production 40: 457–462.
- Bareeba, F. B. and K. E. McClure 1996 Effect of ensiling maize stover with alfalfa or urea on intake, digestibility and nitrogen balance by growing lambs. pp. 85-89. In: J. Ndikumana and P. de Leeuw (eds.), sustainable feed production and utilization for smallholder livestock enterprise in sub-Seharan Africa. Proc. of the Second African Feed Resource Network (AFRNET) Workshop Held in Harare, Zembabwe, 6-10 Des. 1993.
- Berhanu, G., H. Adane and B. Kahsay, 2009. Feed marketing in Ethiopia: Results of rapid market appraisal. Improving Productivity and Market Success (IPMS) of Ethiopian farmers project Working Paper 15. ILRI (International Livestock Research Institute), Nairobi, Kenya, pp: 64.
- Chilliard Y., M. Doreau, F. Bocquier and G.E. Lobley 1995 Digestive and Metabolic adaptation of ruminants to variations in feed supply. Pp.329-360. In: M. Journet, E. Grenet, M.H. Farce, M. Theriez and C. Demarquilly (eds.), Recent development in the nutrition of herbivores. Proc. of the 4th international symposium on the nutrition of herbivores. INRA editions, Paris, France.
- Hall A, Sulaiman RV and Bezkorowajnyj P 2008 Reframing technical change: Livestock fodder scarcity revisited as innovation capacity scarcity A conceptual Framework. Systemwide Livestock Programme. http://www.vslp.org/front_content.php.
- Garnsworthy, P. C 1997 Fats in dairy cow diets. 104 In: P. C. Garnsworthy and J. Wiseman (eds.), Recent Advances in Animal Nutrition. Nottingham. University press. 87p
- Minson, D. J. and J. R. Wilson 1980 Comparative digestibility of tropical and temperate forages. A contrast between grass and legumes. J. Aust. Inst. Agric. Sci. 46: 247-249.
- **Mpairwe, R. D 1998** Integration of forage legumes with cereal crops for improved grain yield, forage production and utilization for smallholder dairy production systems. A thesis submitted to the school of post-graduate studies of Makerere University. 238p.
- Mukasa-Mugerwa, E 1989 A review of reproductive performance of female Bos indicus (Zebu) cattle. ILCA Monograph No.6. ILCA, Addis Ababa, Ethiopia. 134p.

- Mulat Alem 2006 Effects of Supplementing Different Protein Sources on Feed intake and Live Weight Gain of Local Sheep Fed on Finger Millet (*Eleucine coracana*) Straw Basal Diet. An MSc Thesis Presented to the school of Graduate Studies of Alemaya University of Agriculture, Ethiopia. 61p.
- Mupangwa, J.F., N.T. Ngongoni, D.E. Daka and H. Hamudikuwanda 2002 The effect of supplementing a basal diet of veld grass hay with increasing levels of velvet bean hay (*Mucuna pruriens*) on nutrient parameters in sheep. Livestock Research for Rural Development, 14 (4). Retrieved September 20, 2010, from http://www.cipav.org.co/lrrd/lrrd14/4/mupa144.htm. Norton, B.W., 2003. The nutritive value of tree.
- Pathak, N. N 2005 Comparison of feed intake, digestibility of nutrients and performance of cattle (B. indicus and B. indicusXB. Taurus crosses) and buffaloes (Swamp and India). In: A. A., Ayantunde, S. Fernandez-Rivera and G. McCrabb (eds.), Coping with Feed Scarcity in Smallholder Livestock Sytems in Developing Countries. Animal Science group, Waginigen, UR, The Nezerlands, University of Reading, UK, ETH. Zurick Swizerland and ILRI, Nairobi, Kenya. 306p.
- SAS (Statistical Analysis System) 2002 SAS Institute Inc, NC, USA.
- Seyoum Bediye, 1995. Evaluation of nutritive value of herbaceous legumes, browse species and oil seed cakes using chemical analysis, In vitro digestibility and nylon bag techniques. MSc. Thesis, Alemaya University of Agriculture, Ethiopia. 209p.
- Singh, G. P.and S. J. Oosting, 1992 A model describing the energy value of straw. Indian Dairyman XLIV: 322-327.
- Susmel, P., M. Spanghero, B. Stefanon, and C. R. Mills 1995 Nitrogen balance and partitioning of some nitrogen catabolites in milk and urine of lactating cows. Liv. Prod. Sci., 44: 207-219.
- Taddele Mirkena, Nega Tola and Shiferaw Garoma 2005 Effect of substituting concentrate diet by lablab hay (L. purpureus) on post-parteum productive performance of lactating Boran cows. 284p. ESAP (Ethiopian Society of Animal Production), proc. of the 12th annual conference of ESAP held in Addis Ababa, Ethiopia. August, 12-14, 2004
- Tilley, J. M. A. and R. A. Terry 1963 A two-stage technique for in Vitro digestion of forage crops. Journal of the British Grassland Society 18:104.
- **Topps, J. H 1997** Forage legumes as protein supplement to poor quality diets in the semi- arid tropics. In R.J. Wallace and A.Lahlov-kassi (ed), Rumen Ecology Research Planning. Proc. of a workshop held at ILRI (International Livestock Research Institute), Addis Ababa, Ethiopia, 13-18 March 1995.
- Van Soest, P. J.and J. B. Robertson1985 Analysis of forage and fibrous foods. A laboratory manual for Animal Science 613 Cornell University, Ithaca, New York, USA.