

Thermodynamic Parameters of the Uncatalyzed Redox Reaction Between Potassium Peroxydisulphate and D(+)Glucose

M. J. A. Abualreish^{1,2*} Ahmad Desoky M. Mohamad^{1,3}

- 1. Department of Chemistry, Faculty of Science, Northern Boarders University, Arar, Kingdom of Saudi Arabia (current address).
 - 2. Department of Chemistry, Faculty of Science and Technology , Omdurman Islamic University , Sudan(permanent address).
 - Department of Chemistry, Faculty of Science, Sohag University, Sohag-82534, Egypt (permanent address).
- * E-mail of the corresponding author: Mustjeed_2008@hotmail.com

Abstract

The uncatalyzed redox reaction between potassium peroxydisulphate and D(+) glucose was studied titremetically. The progress of the reaction was followed by examining the concentration of potassium peroxydisulphate in the reaction mixture at different time intervals by iodometric titration method. Thermodynamic parameters, activation energy (E_a) , frequency factor (A), entropy change (ΔS) and the free energy change (ΔG) of the uncatalyzed redox reaction were evaluated from the values of the fractional order rate constants k_0 at different temperatures.

Keywords: Uncatalyzed redox reaction, thermodynamic parameters, D(+)glucose, Potassium peroxydisulphate.

1. Introduction

The readily available peroxydisulphate ion, $[S_2O_8^-]$ is an excellent and versatile oxidant for a variety of organic and inorganic compounds (Bacon et al. 1966; Menghani & Bakore 1998). The oxidation of some carbohydrates such as sucrose, rhamnose and dextrose were studied earlier by Wood & Walker 1914. Vasudeva in 1969 studied the uncatalyzed oxidation of D(+)glucose by peroxydisulphate and found the reaction follow first order in peroxydisulphate ion and fractional order in glucose, he proposed the following mechanism;

$$S_{2}O_{8}^{=} \xrightarrow{k_{1}} 2SO_{4}^{-}$$

$$SO_{4}^{-} + H_{2}O \xrightarrow{k_{2}} HSO_{4}^{-} + OH$$

$$2OH \xrightarrow{} H_{2}O + \frac{1}{2}O_{2}$$

$$RCHO + SO_{4}^{-} \xrightarrow{k_{3}} RC=O + HSO_{4}^{-}$$

$$RC=O + H_{2}O \xrightarrow{k_{4}} RCOOH + H$$

$$H + OH \xrightarrow{k_{5}} H_{2}O$$

$$RCH_{2}OH + OH \xrightarrow{k_{6}} RCHOH + H_{2}O_{4}$$

$$RCHOH + S_{2}O_{8}^{=} \xrightarrow{k_{7}} RCHO + HSO_{4}^{-} + SO_{4}^{-}$$

$$RCHOH + SO_{4}^{-} \xrightarrow{k_{8}} RCHO + HSO_{4}^{-}$$

The decomposition of peroxydisulphate takes place as a result of the symmetric cleavage of the o-o bond of the peroxydisulphate ion to make two sulphate free radicals (SO₄) (Kolthoff & Miller 1951). The sulphate free radical disappear either by reaction with water to produce oxygen or by reaction with glucose molecule to give free radical which attack peroxydisulphate and this explain the increase in the rate of decomposition of peroxydisulphate by the addition of glucose. The kinetic measurements were carried out over the temperature range 60-80 °C. Since the



reaction does not take place to any measurable extent at room temperature ($t_{1/2}$ = one month) (Vasudeva 1969).

2. Experimental

All chemicals used were AnalaR grade. All solutions were prepared according to the usual analytical procedures. Deionized water was used in all kinetic runs. The iodometric method was used for the analysis and estimation of unreacted peroxydisulphate $[S_2O_8^=]$ which is a modification of the method used by Bartlett & Cottman in 1949 and Rosin in 1946.

3. Results and Discussion

Tables (1) to (5) include the results of the kinetic measurements of the redox reaction between potassium peroxydisulphate and D(+) glucose at a temperature range of 60-80 °C in which the initial concentration of peroxydisulphate and D(+) glucose at zero time of the reaction was 0.02 mol dm⁻³.

Table 1. kinetic measurements of the redox reaction between potassium peroxydisulphate and D(+) glucose at a temperature $60^{\circ}C$.

Time, s	Titre, mL	$10^3 [S_2O_8^{=}], moldm^{-3}$	$3 + \log [S_2 O_8^{=}]$
0	9.60	20.000	1.3010
2400	5.10	10.625	1.0263
4800	3.60	7.500	0.8751
7200	2.80	5.833	0.7659
9600	2.00	4.167	0.6198
12000	1.60	3.333	0.52228
14400	1.20	2.500	0.3979

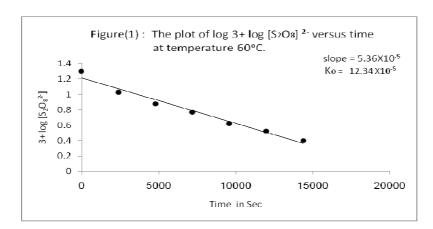




Table 2. kinetic measurements of the redox reaction between potassium peroxydisulphate and D(+) glucose at a temperature 65 $^{\circ}C$.

Time, s	Titre, mL	$10^3 [S_2O_8^{=}], \text{ moldm}^{-3}$	$3 + \log \left[S_2 O_8^{=} \right]$
0	8.20	20.000	1.3010
1800	6.20	15.122	1.1796
3600	3.60	8.780	0.9435
5400	1.90	4.634	0.6600
7200	1.50	3.659	0.5634

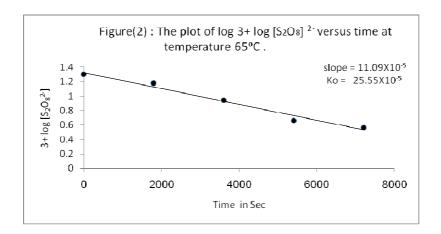


Table 3. kinetic measurements of the redox reaction between potassium peroxydisulphate and D(+) glucose at a temperature $70^{\circ}C$.

Time, s	Titre, mL	$10^3 [S_2O_8^{=}], moldm^{-3}$	$3 + \log \left[S_2 O_8^{=} \right]$	
0	7.95	20.000	1.3010	
1800	4.90	12.3270	1.09086	
3600	3.10	7.7987	0.89202	
5400	1.80	4.5283	0.65594	
7200	1.20	3.01887	0.4784	



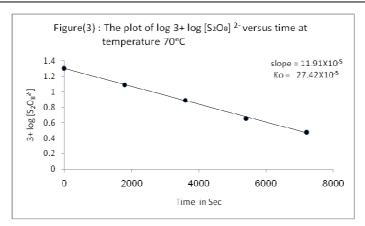


Table 4. kinetic measurements of the redox reaction between potassium peroxydisulphate and D(+) glucose at a temperature 75°C.

Time, s	Titre, mL	$10^3 [S_2O_8^{=}], \text{ moldm}^{-3}$	$3 + \log \left[S_2 O_8^{=} \right]$
0	9.30	20.000	1.3010
1200	4.70	10.108	1.0047
2400	2.60	5.591	0.7475
3600	1.30	2.796	0.44465

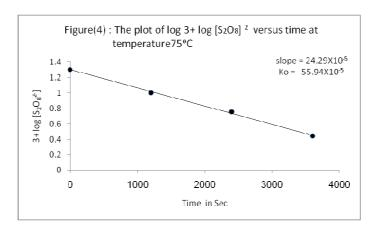
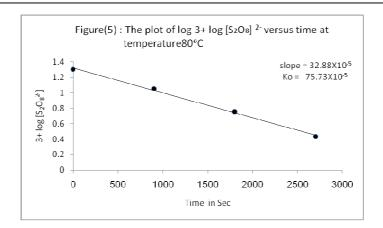


Table 5. kinetic measurements of the redox reaction between potassium peroxydisulphate and D(+) glucose at a temperature 80 $^{\circ}$ C.

Time, s	Titre, mL	$10^3 [S_2O_8^{=}], moldm^{-3}$	$3 + \log \left[S_2 O_8^{-} \right]$
0	8.10	20.000	1.3010
900	4.60	11.3580	1.05530
1800	2.30	5.6790	0.7543
2700	1.10	2.7160	0.43394





The first order observed rate constant k_o was estimated by the integrated rate law as follows:

$$k_0 = \frac{2.303}{t} \log \frac{[S_2O_8^{=}]_0}{[S_2O_8^{=}]}$$

where, $[S_2O_8^{=}]_o$ is the initial concentration of potassium peroxydisulphate at t = zero and $[S_2O_8^{=}]$ is the concentration of potassium peroxydisulphate at t = t.

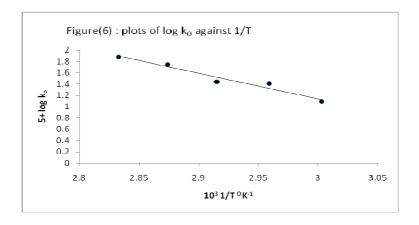
The above equation can be rewritten as follows:

$$\log \frac{[S_2O_8^{=}]_0}{[S_2O_8^{=}]} = \frac{k_0 t}{2.303}$$

The plot of log $[S_2O_8^=]_o/[S_2O_8^-]$ against time (t) will be a straight line in which its slope equals to $k_o/2.303$ from which k_o was calculated (Figures 1-5).

Table 6. Summary of Tables (1) to (5)

T, K	10 ³ 1/T, K ⁻¹	$10^5 k_o s^{-1}$	5+ log k _o
333	3.003	12.34	1.0913
338	2.959	25.55	1.4074
343	2.915	27.42	1.4381
348	2.874	55.94	1.7477
353	2.833	75.73	1.8793





From Table 6 the plots of log k_o against 1/T were linear and the activation energy (E_a) was calculated from the slope of the plot (Figure 6) by the equation:

$$E_a = - slope x 2.303 x R$$
 $_{cal \ mol^{-1}}$

The value of the frequency factor A (s^{-1}), was calculated from the intercept of the straight line with the y-axis. Further, the change in entropy ΔS and the change in the free energy ΔG were calculated by the following equations:

$$\Delta S = 2.303R (log A - log RT/Nh)$$
 _{JK⁻¹}

where R/N is the Boltzman's gas constant 1.3806 x 10⁻²³ JK⁻¹ and h is Plank's constant 6.62 x 10⁻³⁴ Js⁻¹.

$$\Delta G = \Delta E_a - T\Delta S$$
 $KI mol^{-1}$

Table 7. Thermodynamic parameters for glucose–peroxydisulphate reaction

Activation energy	Frequency factor	Free energy change		Entropy change	
E _a in kcalmol ⁻¹	A in s ⁻¹	ΔG in KJmol ⁻¹		ΔS in calK ⁻¹	
34.72	158.49X10 ⁻³	60	12.553	60	-208.64
		65	13.640	65	-209.31
		70	14.730	70	-209.93
		75	15.822	75	-210.50
		80	16.918	80	-211.04

5. Conclusion

Since peroxydisulphate decomposes thermally even in the absence of a substrate, two main reaction paths were found (Abualreish, 2007), path (I) represents the thermal decomposition of peroxydisulphate alone in which the activation energy is 28.70 kcal/ mole and the frequency factor is 12.30x10⁻⁵ sec⁻¹ (Abualreish, 2008) and path (II) represents the bimolecular reaction of peroxydisulphate with glucose as reducing agent the activation energy is 34.72 kcal/ mole and the frequency factor is 158.49x10⁻³ sec⁻¹,which means that the present of a substrate increase the activation energy of thermal decomposition of potassium peroxydisulphate 6.02kcal/mole.



References

- [1] Bacon, R.G.; Hanna, W.J.; Stewart, D. (1966) "Oxidation by persulphate. Part IV. Silver-catalysed oxidation of primary aliphatic amines" J. Chem. Soc., C, 1384.
- [2] Menghani, G.D.; Bakore, G.V. (1968) "Kinetics of Oxidation of Pinacol by Peroxydisulphate Catalysed by Silver Ions" Bull. Chem. Soc. Jpn, 41, 2574.
- [3] Wood, J.K.; Walker, N.J. (1914) "The oxidation of carbohydrates and related substances by means of potassium persulphate" J. Chem. Soc., 1131. DOI: 10.1039/CT9140501131
- [4] Vasudeva, W.C., (1969), "A kinetic Study Of The Mechanism Of Oxidation Of Glucose by Peroxydisulphate" PhD thesis, Faculty. Science, University of Khartoum, Sudan.
- [5] Kolthoff, I.M.; Miller, I.K. (1951) "The Reaction between Ferrous Iron and Peroxides. IV. Reaction with Potassium Persulfate" J. Am. Chem. Soc, 73, 3055.
- [6] Bartlett, P.D.; Cotman, J.D. (1949) "The kinetics of the decomposition of potassium Peroxydisulphate in aqueous solutions of methanol" J. Am. Chem. Soc., 71, 1419.
- [7] Rosin, J. (1946) "Reagents Chemicals and standards" D. van Nostrand. CO. Inc. New. York, 2nd edition. P. 349.
- [8] Abualreish, M.J. (2007), "A kinetic Study Of The Mechanism Of Oxidation Of Arabinose, Fructose and Lactose by Peroxydisulphate" Inter. J. Chem., 17 (1), 7-22.
- [9] Abualreish, M.J.A. (2008), "Physical Parameters Of The Uncatalysed Thermal Decomposition Of Potassium Peroxydisulphate In Neutral Solution" Material Science Research, 5(2), 261-266.

This academic article was published by The International Institute for Science, Technology and Education (IISTE). The IISTE is a pioneer in the Open Access Publishing service based in the U.S. and Europe. The aim of the institute is Accelerating Global Knowledge Sharing.

More information about the publisher can be found in the IISTE's homepage: http://www.iiste.org

CALL FOR PAPERS

The IISTE is currently hosting more than 30 peer-reviewed academic journals and collaborating with academic institutions around the world. There's no deadline for submission. **Prospective authors of IISTE journals can find the submission instruction on the following page:** http://www.iiste.org/Journals/

The IISTE editorial team promises to the review and publish all the qualified submissions in a **fast** manner. All the journals articles are available online to the readers all over the world without financial, legal, or technical barriers other than those inseparable from gaining access to the internet itself. Printed version of the journals is also available upon request of readers and authors.

IISTE Knowledge Sharing Partners

EBSCO, Index Copernicus, Ulrich's Periodicals Directory, JournalTOCS, PKP Open Archives Harvester, Bielefeld Academic Search Engine, Elektronische Zeitschriftenbibliothek EZB, Open J-Gate, OCLC WorldCat, Universe Digtial Library, NewJour, Google Scholar

























