Synthesis of Substituted Gelatine Grafted Maleic Anhydride as Drug Copolymer

Firyal M.Ali Sana .H.Awad* Mena. M. Hamid

Al-Mustansiriya University, College of Science Department of Chemistry, Baghdad, University College

Abstract

In this research the structural modification of gelatin(A_1) was carried out with maleic anhydride as a grafted copolymer(A_2) to enhance and add new function groups such as acid anhydride which can used to be easy substituted with amino drug such as Amoxilline (A_3), this design of carries for controlled delivery of therapeutic agent which could release the entrapped drug over an extended period of time ,due to its non toxic ,biodegradable and slow digesting nature ,the new drug carries copolymer was characterized by FTIR and UV Spectroscopes. Thermal analysis was studied the prepared drug copolymer was analyzed in different pH values.at $37C^0$, as in vitro study and controlled drug release was compared at zero time and after four days .Swelling percentage were calculated in water ,acidic and basic medium . **Keywords:** Gelatin, Copolymer, Drug Copolymer

Introduction

Grafted copolymerization of unsaturated monomer on to natural polymers to add new properties and more attention tissue engineering and tissues adhere[1-3].Gelatine can be used for the production of biocompatible materials in the pharmaceutical and medical applications^[4] it was reported the synthesis of gelatin- based hydrogel nano composites by grafting acrylic acid and acrylamide on to gelatin [5] Biological systems produce proteins that possess the ability to self-assemble into complex, yet highly ordered structures [6]. These remarkable materials are polypeptide copolymers that derive their properties from precisely controlled sequences and compositions of their constituent amino acid monomers. There has been recent interest in developing synthetic routes for preparation of significant. Biopolymers have drawn considerable attention in designing hydrogel wit idely applied biopolymer is alginic acFor the past few decades, biodegradable polymers have been applied as carriers for controlled delivery of low molecular weight drugs as well as bioactive proteins [11-12].Biodegradable polymers, either synthetic or natural, are capable of being cleaved into biocompatible by products through chemical or enzyme-catalyzed hydrolysis. This biodegradable property makes it possible to implant them into the body without the need of subsequent removal by the surgical operation Drugs formulated with these polymers can be released in a controlled manner, by which the drug concentration in the target site is enhanced. The release rates of the drugs from biodegradable polymers can be controlled by a number of factors, such as biodegradation kinetics of the polymers [13-14], physicochemical properties of the polymers and drug [15-16], thermodynamic compatibility between the polymers and drugs [17], and the shape of the devices [18-19]. Maleic anhydride (MAN) is an excellent monomer which can provide reactive anhydride or carboxylic groups withnucleophilic molecules. [20]. MAN has an extremely low tendency to homopolymerize in a radical polymerization condition; on the contrary, it copolymerizes with a variety of donor monomers[21]. The chemical modification of synthetic polymers allows the control of their mechanical and thermal properties [22] and expands their explicabilities, as introduction of MA on the non-polar backbone of polyolefins and rubbers has overcome the disadvantage of low surface energy of these polymers, improving their surface hydrophilicity for the benefit of printing and coating applications, and adhesion with polar polymers(polyamides), [23-]. One of the most common monomers in the polymer modification is MA and its isostructural analogues such as Nsubstituted maleimides, fumaric, citraconic and itaconic acids and their esters amides, imides, and anhydrides of these dicarboxylic acids[24]. monomers, can be used graft copolymerization reactions blends and composites of biopolymers and synthetic polymers also constitute a wide area of materialscithe properties of pure, synthetic polymers and pure biological polymers are often inadequate for producing materials with good chemical mechanical thermal, and biological charateristics, [25] Amoxicillin, an acid stable, semi - synthetic drug belongs to a class of antibiotics called the Penicillins (- lactam antibiotics). It is shown to be effective against a wide range of infections caused by wide range of Gram - positive and Gram - negative bacteria in both human and animals[26]. It is a congener of ampicillin (a semi - synthetic aminopenicillin) differing from the parent drug only by hydroxylation of the phenyl side chain[27]

Experimental

Gelatin (from Parvar Novin-E Tehran Co.), potassium persulfate (APS, from Fluka), an Acrylic acid (Merck) purification. All other chemicals were also analytical grade. .FTIR Spectra were receded by(4000-400)cm⁻¹ on a Shimadzu Spectrophotometer .Melting points were determined on Callencamp MF B-600 melting point

apparatus. Electronic Spectra measurements using CINTRAS-UV visible Spectrophotometers. Thermogravimetric Analysis differential Scanning Calorimetric(DSC) were carried out Shimadzu model 50 WS thermal analysis instruments respectively . An accurately weighted of sample was placed in an aluminum cup and sealed . The experiment consisted of heating the sample from $500C^0$ under the continues flow of dry nitrogen gas ($50ml-min^{-1}$) at a heating rate $10 C^0 min^{-1}$

Preparation of Graft Copolymer (A₁):-[28]

A general procedure for chemically graft copolymerization of Maleic anhydride(MA)) onto gelatin backbones was conducted as follows:

(Gelatin (1.0 g) was added to a three-neck reactor equipped with a mechanical stirrer The reactor was immersed in a thermo-stated water bath preset at a desired temperature(70°C). Then 0.10 g of APS as an initiator was added to gelatin solution and was allowed to stirring for 10 min. After adding APS, variable amounts of (MA0.5 g) was added simultaneously to the gelatin solution. After 20 min, the reaction product was allowed to cool to ambient temperature. The graft copolymer poured to excess non solvent diethyl ether20 mL) and remained for 1 h to dried.

Substitution of Amoxilline on Gelatine

Grafted Maleic anhydride A₂:-[24]

In a 50 ml round bottom flask provided with magnetic stirring ,1gm of Gelatine g- Maleic anhydride Copolymer was dissolved in 1 ml of DMF and 5ml of acetone ,0.5gm of Amoxilline dissolved in 2ml acetone was added .the mixture was reflexed for 1hr .The mixture was cooled .A yellow residue of Gelatine N-Amoxillinyl maleamic acid copolymer was separated ,then washed with diethyl ether ,dried the yield was 65% softening point was higher than $300C^0$.

Controlled drug release:-[28].

A 100mg of modifide polymer was kept in cylinder containng of 100 ml of buffer solution at $37C^0$ without stirring .the sample was prriodically withdrown and anlyzed by UV.Spectrophotometer at suitable (λ max) for every prepared sample to determined the amount of the release of drug from prodrug ,directly from softwar bailt for many times using different PH values 1.1 and 7.4

Swelling percentage:-[29-30]

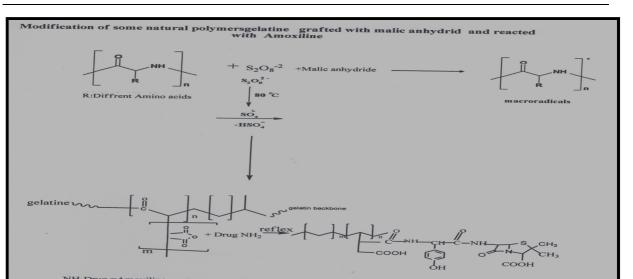
Samples of the drug polymer with a mass of $(1.50 \pm 0.053g)$ were placed into a Petridish; which was filled with water and placed in a hood at room temperature. The swelling percentage % was calculated in water and different PH values.

Viscosity measurement:-

Ubbelhode ,capillary viscometer was used to determined of viscosities of prepared polymer at $25C^0$, and the relative ,specific ,reduced and intrinsic viscosities from the intercept of graph by plotting η red VS C%

Results and discussion

Maleic anhydride (MA) was grafted onto gelatin backbones in a homogeneous medium using APS as a radical initiator. A general reaction mechanism for poly gelatin-g-maleic anhydride is shown in Scheme 1. At the first step, the thermally dissociating initiator, i.e. APS, is decomposed under heating to produce sulfate anion-radical Then, the anion-radical abstracts hydrogen from one of the functional groups in side chains (i.e. COOH, NH2) of the substrate to form corresponding radical these macroradicals initiated monomers grafting onto gelatin backbones led to a graft copolymer.schem (1) illustrated mechanism of the reaction :

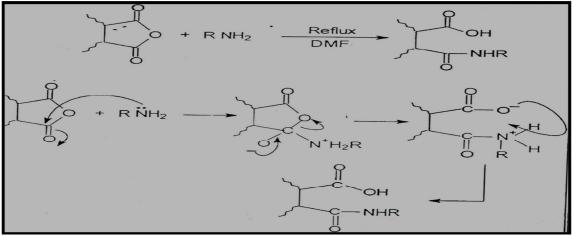


www.iiste.org

IISTE

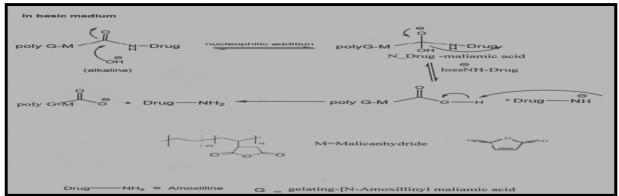
Scheme (1) reaction of gelatin with maleic anhydride and drug NH₂(Amoxilline)

Fig.1 shows the FTIR spectra of the gelatin substrate and the synthesized copolymer The band observed at 1695 cm-1 can be attributed to C=O stretching in carboxamide functional groups of substrate backbone (Fig.2). Th graft copolymer product comprises a gelatin backbone with side chains that carry carboxylate and carboxamide functional groups that are evidenced by peaks at 1541and 1649 cm-1 respectively .The characteristic band at 1541 cm-1 is due to asymmetric stretching in carboxylate anion that is reconfirmed by another peak at1419 cm-1 which is related to the symmetric stretching mode of the carboxylate anion . The stretching band of the grafted carboxamide groups overlapped with that of the gelatin portion of the copolymer gelatin N-drug maliamic acid.Fig(1) FTIR spectrum of gelatin Fig (2)FTIR spectrum of A₁ containing Gelatin grafted Malic anhydride gave the characteristic absorption of carbonyl group of anhydride peak was appeared at 1790 and 1850 cm⁻¹,Fig (3) FTIR spectrum of A₂Gelatin g-[N-Amoxillinyl maliamic acid] copolymer containing carboxylic group as characteristic absorption was appeared at 3500-3000 cm⁻¹ in addition and "(-NH)at 3250cm⁻¹ in addition to carbonyl group of CONH at 1650cm⁻¹ and "C=O carboxylic at 1720cm⁻¹ and at 1735cm⁻¹ of Lactam.Scheme(2) indicated the following mechanismof ring opening reaction.

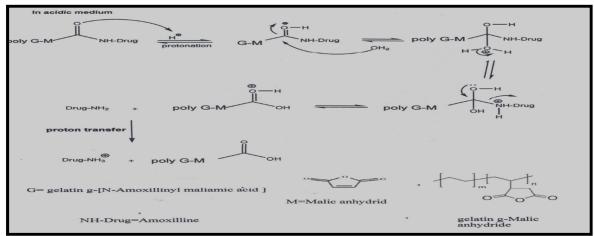


Scheme (2) opening ring of Maleic anhydride by amino group of Amoxilline Controlled drug release was studied in different pH values indicated the higher rat of hydrolysis in basic

medium as shown in Sheme (3) and (4)



Scheme (3) hydrolysis of NH drug in basic medium





Swelling percentage of A2 was studied in water and acidic medium ,it was found no swelling ,it was stable but A3 was found has 20% swelling percentage in water and 25% in acidic medium and 35% in basic medium.

Fig (6)and (7) DSC of prepared grafted copolymer (A_2) and (A_3) respectively, exhibit thermal stability

is as showed below for (A₂) grafted copolymer with $T_g=169.1C^0$, Onset 168.08C⁰, Endset 175.5, Heat -10.77J/g. After ring opening of gelatin grafted maleic anhydride with Amoxilline ,the drug polymer (A₃) was exhibited higher thermal stability due to formation grafted maleamic acid with $T_g=212.7C^0$, Onset 211C⁰, Enset 216C⁰,Heat -7.96J/g

Conclusion

It was concluded from this work that the Maleic was used as a spacer between Gelatin and Amoxilline will producing carboxylic groups from ring opening reaction, which could enhanced the solubility of natural drug copolymer with sustained drug release through hydrolysis of amide groups which could hydrolyzed in PH 7.4 is higher than PH1.1 at 37C⁰ which intended the period of hydrolysis about four days.

Acknowledgment

The authors are grateful for the functional support obtained from Al-Mustansirya University College of science Department of chemistry and women College of Science.

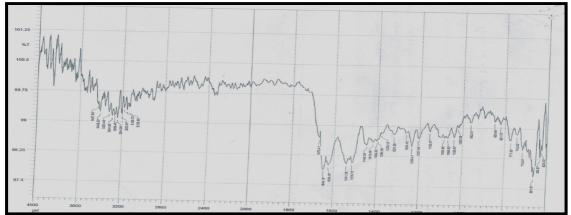


Fig (1) FTIR spectra of Gelatin

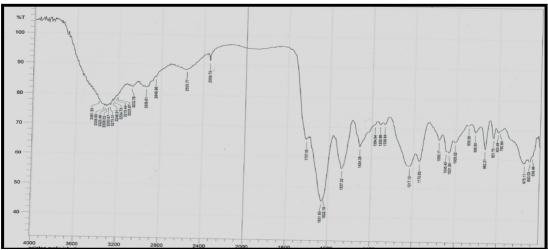


Fig (2)FTIR Spectra of Copolymer Gelatin –G-Maleic anhydride

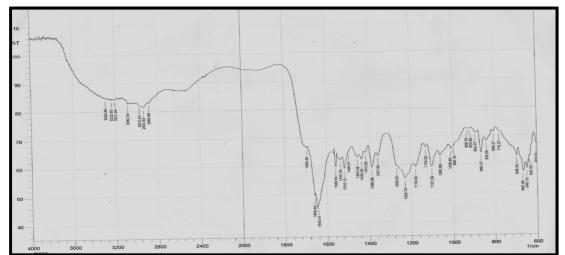
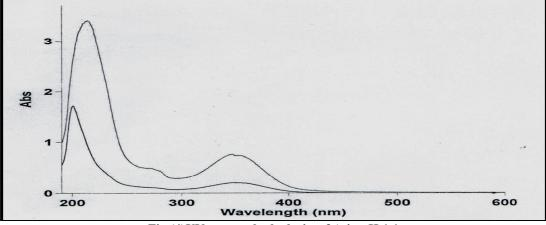


Fig (3)FTIR Spectra of Copolymer Gelatin –G-Maleic anhydride substituted with NH-Drug (Amoxiline)





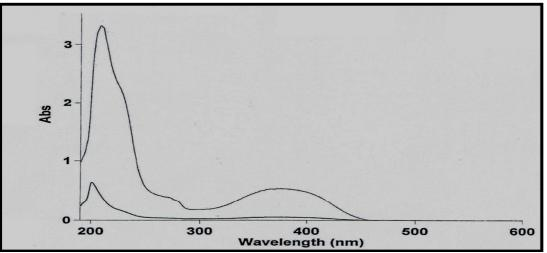


Fig (5)UV spectra hydrolysis of A₂in PH7.4

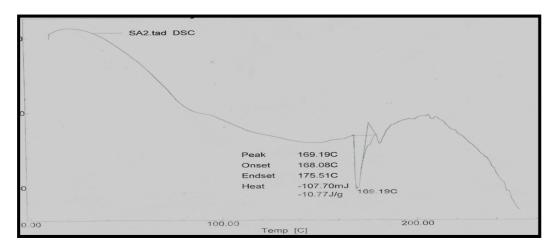


Fig (6) DSC of Gelatin- G- Maleic anhydride

0.00-	SA3.tad DSC			
-				
-5.00				
-10.00-		Peak	212.76C	
		Onset	211.60C	
		Endset	216.07C	
		Heat	-79.61mJ	
			-7.96J/g	이 아이들을 감독했다.
			2	12.76C
-15.00-	100.00		200.00	

Fig (7) DSC of Gelating- Maleic anhydride[N-Amoxillinyl Maleamic acid

References

1-Athawale VD and Lele V Thermal studies on granular maize starch and its graft copolymers with vinyl monomers. 2000 Starch/Starke. 52, 205-213

2. Cha JN, Stucky GD, Morse DE, Deming TJ Biomimetic synthesis of ordered silica structures mediated by block copolypeptides. 2000 Nature 403:289–292

3. van Hest JCM, Tirrell DA Protein-based materials, toward a new level of structura control. 2001 Chem Commun 1897–1904 l

4-. Prashant PK, Vivek BR, Deepashree ND, Pranav PP. Hydrogels as a drug delivery system and applications: a review. Int J Pharm Pharm Sci. 2012; 4: 1-7. 5-. Bishop PN. Structural macromolecules and supramolecular organisation of the vitreous gel. Progress in Retinal and Eye Research. 2000; 19: 323-344

6-. Pekarek KJ, Jacob JS, Mathiowitz E, Double-walled polymer microspheres for controlled drug release, 1994 Nature, 367258-260

7-. Jeong B, Bae YH, Lee DS, Kim SW, Biodegradable block copolymers as injectable drug delivery systems, (1997) Nature, 388 860-862.

8-. Ulbrich K, Pechar M, Strohalm J, Subr V, Rihova B, Synthesis of biodegradable polymers for controlled drug release, (1997) Ann N Y Acad Sci, 83147-56.

9-. Mi FL, Lin YM, Wu YB, Shyu SS, Tsai YH, Chitin/PLGA blend microspheres as a biodegradable drugdelivery system: phase-separation, degradation and release behavior, (2002) Biomaterials, 233257-3267 Engg. 280/281, 66-70

10-. Zhang LM and Tan YB (2000) Graft copolymerization of2-(Dimethylamino)ethyl methacrylate onto Carboxymethylated Cellulose. Macromol. Mater. Engg. 280/281, 59-65

11-Zohuriaan MJ, Pourjavadi A and Sadeghi M Modified CMC. 1. Optimized synthesis of Carboxymethylcellulose-g-Polyacrylonitrile. Iranian of amphiphilic maleic anhydride–stearyl methacrylate copolymer. (2005) J Polymer 46:1157–1164

12-. Nieuwhof R, Marcelis A, Sudholter E Side-chain liquid-crystalline polymers from the alternating copolymerization of maleic anhydride and 1-olefins carrying biphenyl mesogens. (2010) J Macromol 32:1398–1406

13-. Al-Sabagh A, Noor MR, Din EL, Morsi RE, Elsabee MZ Styrene-maleic anhydride copolymers esters as flow improvers of waxy crude oil. (2009) J Pet Sci Eng 62:139–146

14-. Zhu LP, Yi Z, Liu F, Wei XZ, Zhu BK, Xu YY Amphiphilic graft copolymers based on ultrahigh molecular weight poly(styrene-alt-maleic anhydride) with poly(ethylene glycol) side chain for surface modification of polyethersulfone membranes. Eur Polym (2008) J 44:1907–1914

15-. Nieuwhof R, Koudijs A, Marcelis A, Sudholter E) Modification of sidechain liquid-crystalline poly(maleic anhydride-co-alt-1-alkene)s with mesogen-containing alcohols. (1999 Macromol 32:6499–6506

16- Bruch M, Mader D, Bauers F, Loontjens T, Mulhaupt R Melt-modification of poly(styrene-co-maleic anhydride) with alcohols in the presence of 1,3-oxazolines. J Polym Sci Part A: (2000) Polym Chem 38:1222–1231

17-. Safa KD, Babazadeh M Glass transition temperature modification of acrylic and dienic type copolymers of 4-chloromethyl styrene with incorporation of (Me3Si)3C- groups. (2004) Eur Polym J 40:1659–1669

18-. Boztug A, Basan S The modification and characterization of maleic anhydride-styrene-methyl methacrylate terpolymer by poly(ethylene adipate). (2007) J Mol Struct 830:126–130

19- Wang K, Huang W, Xia P, Gao C, Yan D Fluorescent polymer made from chemical modification of poly(styrene-co-maleic anhydride). (2002) React Funct Polym 52:143–148

20-. Safa KD, Eram HA, Nasirtabrizi MH Chemical modification of some4-chloromethylstyrene polymers with highly sterically hindered tris(trimethylsilyl)methyl groups. (2006) Iran Polym J 15:1249–1257

21- Mohammad Sadeghi and Nahid Ghasemi Preparation and swelling behavior of carrageenangraftpolymethacrylamide superabsorbent hydrogel as a releasing drug system. (2012) Indian J.Sci.Technol. 5 (2), this issue.

22-Z. M. O. Rzayev, Ernur A. Söylemez, Burhan Davarcioğlu, Functional copolymer/organo-MMT nanoarchitectures. VII. Interlamellar controlled/living radical copolymerization of maleic anhydride with butyl methacrylate via preintercalated RAFT agent–organoclay complexes, *Polym. Adv. Technol. 2011. DOI:*

23-Y. Zhang, Y. P. Huang, K. C. Mai, Crystallization and dynamic mechanical properties of polypropylene/ polystyrene blends modified with maleic anhydride and styrene, *J. Appl. Polym. Sci.* 96 (2005) 2038-2045

24-C. Cartner, M. Suarez, B. L. Lopez, Grafting of maleic anhydride on polypropylene and its effect on blending with poly(ethylene terephthalate), *Polym. Eng. Sci. 48 (2008)* 1910-1916

25-C. Q. Yang, X. Wang, Y. Lu, Interfacial interactions of a novel mechanochemical composite of cellulose with maleated polypropylene, J. Appl. Polym. Sci. 94 (2004) 1326-1335.

26-Brogden RN, Heel RC, Speight TM, Avery GS. Amoxicillin injectable: a review of its antibacterial spectrum, pharmacokinetics and therapeutic use. Drugs 2008; 18(3): 169 - 184.

27-El - Sooud KA, Al - Tarazi YH, Al - Bataineh MM. Comparative pharmacokinetics and bioavailability in chickens after intravenous, intramuscular and oral administration. Veter Res Comm 2004; 28(7): 599 - 607.

28- Firyal M.A., Taghreed H. and Saif M., Gelatine –G-polyacrylamide proflavine and controlled release , Chemical and Process Engineering Research (32) 53-61 (IISTE) acceptance (2015).

.29- Firyl M.A.and Haider H.R., Poly condensation of CDTA with some di amine ,G.of Petroleum Research and Studies (2013) (7)(58-70).

30-Firyl M.A., Firas A.R. and Ahmed Y.E. Synhesis of Prodrug Ciprofloxapen Procaein Maleamide polymer Iraqi National G.of Chemistry (2014) (56)(416-425)

The IISTE is a pioneer in the Open-Access hosting service and academic event management. The aim of the firm is Accelerating Global Knowledge Sharing.

More information about the firm can be found on the homepage: <u>http://www.iiste.org</u>

CALL FOR JOURNAL PAPERS

There are more than 30 peer-reviewed academic journals hosted under the hosting platform.

Prospective authors of journals can find the submission instruction on the following page: <u>http://www.iiste.org/journals/</u> All the journals articles are available online to the readers all over the world without financial, legal, or technical barriers other than those inseparable from gaining access to the internet itself. Paper version of the journals is also available upon request of readers and authors.

MORE RESOURCES

Book publication information: http://www.iiste.org/book/

Academic conference: http://www.iiste.org/conference/upcoming-conferences-call-for-paper/

IISTE Knowledge Sharing Partners

EBSCO, Index Copernicus, Ulrich's Periodicals Directory, JournalTOCS, PKP Open Archives Harvester, Bielefeld Academic Search Engine, Elektronische Zeitschriftenbibliothek EZB, Open J-Gate, OCLC WorldCat, Universe Digtial Library, NewJour, Google Scholar

