

# Drechslera Species Firstly Reported from Some Water Bodies of Bhopal, Madhya Pradesh

Shailu Singh, Pratibha Verma and Ranjana Singh\*
Research Scholars, Department of Botany
Govt. M.L.B. Girls P.G. (Autonomous) College, Bhopal (India)
\*Asstt. Prof. of Botany, Govt. M.L.B. Girls P.G. (Autonomous) College, Bhopal (India)

#### **ABSTRACT**

During the investigation period (2007-2008) study of fungal diversity has been taken first time in three lakes of Bhopal. Eleven species of *Drechslera viz. D. australiensis, D. halodes, D. hawaiiensis, D. rostrata, D. sacchari, D. state of Cochliobolus bicolor, D. state of Cochliobolus miyabeanus, D. state of Cochliobolus sativus, D. state of Cochliobolus setariae, D. state of Cochliobolus spicifer and D. state of Trichometaspheria turcica belonging to order Moniliales and group Deuteromycotina were isolated from lentic environment of Shahpura lake, Sarangpani lake and Lower Lake of Bhopal, Madhya Pradesh.* 

#### **Introduction:-**

The lake ecosystem is very dynamic one. There were considerable variation in quality and occurrence of fungal flora from lake to lake and season to season.

Bhopal the capital of M.P. also known as Lake city for its various natural as well as artificial lakes and is one of the greenest cities in India.

Shahpura lake, Sarangpani lake and Lower lake are mainly utilized for fish catching and recreation. These lakes are surrounded by human habitation and are used as oxidation ponds. They receives sewage and waste water through a number of unlined drains.

Study of fungal diversity has been taken firstly in these lakes of Bhopal. During the investigation period January 2007 to December 2008, this paper deals with the species of *Drechslera viz. D. australiensis, D. halodes, D. hawaiiensis, D. rostrata, D. sacchari, D. state of Cochliobolus bicolor, D. state of Cochliobolus miyabeanus, D. state of Cochliobolus sativus, D. state of Cochliobolus setariae, D. state of Cochliobolus spicifer and D. state of Trichometaspheria turcica* belonging to order Moniliales and group Deuteromycotina. Shukla<sup>-9</sup> in Jabalpur, Chauhan<sup>-3</sup> in Hoshangabad and Singh<sup>-10</sup> in Bhopal also reported *Drechslera* species in aquatic bodies. Work on fungi was previously done by B. Dubey<sup>-4</sup> and Preeti Pandey<sup>-8</sup> in Bhopal, Madhya Pradesh.

# **Isolation and Identification:**

Water sample with decaying organic matter were collected from upper surface of lakes from four different station in different condition of the three lake at monthly intervals. Special "baiting" technique were used to isolated particular group of fungi from various habitats. Collection, isolation and preservation methods described by webster and Descals<sup>-11</sup>, Agrawal and Hasija<sup>-1</sup> were used. Identification were done upto species level with the help of literature published by Ellis<sup>5-6</sup>, Barnett and Hunter<sup>-2</sup>, and Gilman<sup>-7</sup>.

#### **Description**

# Drechslera australiensis (Fig.1)

Conidiophores up to 150  $\mu$ m long, 3.7 $\mu$ m thick. Conidia ellipsoidal or oblong rounded at the ends, rarely 4-5 pseudosepta, 13-40  $\mu$ m long, 8-10  $\mu$ m thick.

# D. halodes (Fig.2)

Conidiophores up to 150  $\mu$ m long, 5-8  $\mu$ m thick. Conidia straight, cylindrical, 6-8 pseudosepta, 30-100  $\mu$ m long, 11-12  $\mu$ m thick, hilum distinctly protuberant.

#### D. hawaiiensis (Fig.3)

Conidiophores up to 120  $\mu$ m long, 2-7  $\mu$ m thick. Conidia rounded at the ends, 2-7 pseudoseptate, 12-37x5-11  $\mu$ m size.

## D. rostrata (Fig.4)

Conidiophores up to 200  $\mu$ m long, 6-8  $\mu$ m thick. Conidia rostrate, 6-16 pseudoseptate, dark septa, 40-180  $\mu$ m long, 14-22  $\mu$ m thick, hilum distinctly protuberant.



## D. sacchari (Fig.5)

Conidiophore up to 200  $\mu$ m long, 5-8  $\mu$ m thick. Conidia with 5-9 pseudosepta, 35-96x9-17  $\mu$ m size, hilum 2-3  $\mu$ m wide.

#### D. state of Cochliobolus bicolar (Fig.6)

Conidiophore emerging singly or in small group, dark scars, up to 400  $\mu$ m long. 5-10  $\mu$ m thick. Conidia straight or rarely slightly curved, with 3-14 pseudoseptate, 20-135 x 12-20  $\mu$ m in size. Hilum flat, dark, 3-5  $\mu$ m wide.

# D. state of Cochliobolus miyabeanus (Fig.7).

Conidiophore up to  $600~\mu m$  long,  $4-8~\mu m$  thick. Conidia curved, 6-14 pseudosepta,  $63-153x14-22~\mu m$  in size, hilum minute often protruding, slightly papillate.

#### D. state of Cochliobolus sativus (Fig.8).

Conidiophore up to 220  $\mu m$  long, 6-10  $\mu m$  thick. Conidia 3-12 pseudoseptate, 60-120  $\mu m$  long and 17-28  $\mu m$  thick.

## D. state of Cochliobolus setariae (Fig.9)

Conidiophore up to 200 µm long, 5-9 µm thick. Conidia 5-10 pseudoseptate, 45-100 x 10-15 µm in size.

# D. state of Cochliobolus spicifer (Fig.10).

Conidiophore with well defined scars, up to 300  $\mu$ m long, 4-9  $\mu$ m thick. Conidia 3-pseudoseptate, 20-40 x 9-14  $\mu$ m in size, hilum 2-3  $\mu$ m wide.

# D. state of Trichometasphaeria turcica (Fig.11).

Conidiophore up to 300  $\mu$ m long, 7-11  $\mu$ m thick. Conidia 4-9 pseudoseptate, 50-144  $\mu$ m x 18-33  $\mu$ m in size, hilum distinctly protuberant.

#### References:-

Agrawal, G.P., and Hasija, S.K. (1986). *Micro-organism in the laboratory : A Laboratory guide of Microbiology, mycology and plant pathology.* Print House (India) Lucknow.

Barnett, H.L. and Hunter, B.B. (1972). *Illustrated genera of Imperfecti fungi*. 3rd ed. Burgess Publishing Company U.S.A.

Chauhan, R.S. (1990). An Ecological study of aquatic fungi of the river Narmada at Hoshangabad. Ph. D. Thesis, Doctor Harisingh Gour University, Sagar.

Dubey, B. (1982). An Ecological Study of aquatic fungal flora of lakes of Bhopal. Ph. D. Thesis, Bhopal University, Bhopal.

Ellis, M.B. (1971). Dematiaceous Hyphomycetes C.M.I. Publication, Kew, Survey, England.

Ellis, M.B. (1976). More Dematiaceous Hyphomycetes. C.M.I. Publication, Kew, Survey, England.

Gilman, J.C. (1959). A Manual of Soil Fungi Published by Oxford and IBH publishing Co.2nd ed. 44 9p.

Pandey, P. (2005). To study the fungal Biodiversity of Upper Lake of Bhopal. Ph. D. Thesis, Barkatullah University, Bhopal.

Shukla, R. (1988). Leaf Litter Decomposition in lentic and lotic Environment. Ph. D. Thesis, R.D. University, Jabalpur, India.

Singh, R. (2008). Biodiversity of Aquatic fungi at species level of Lower lake of Bhopal. Minor Project submitted to the University Grant Commission, Central Regional Office, Bhopal.

Webster, J. and Descals, E. (1981). Morphology, distribution and ecology of conidial fungi in fresh water habitats. *In*: *The biology of conidial fungi* (ed. Cole, G.T. and B. Kendrick), pp 295-355, New York: Academic Press.





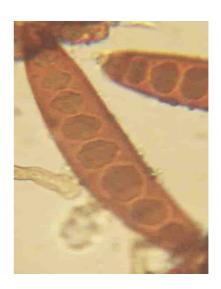


(Fig.1) Drechslera australiensis

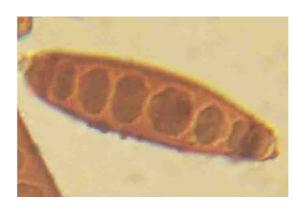
(Fig.2) Drechslera halodes



(Fig. 3) Drechslera hawaiiensis

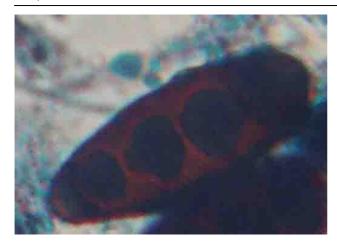


(Fig.4) Drechslera rostrata

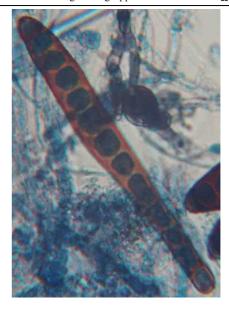


(Fig.5) Drechslera sacchari

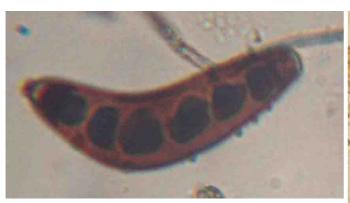




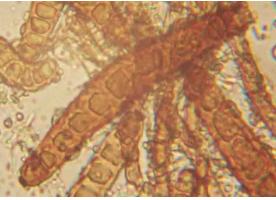
(Fig.6) D. state of Cochliobolus bicolor



(Fig.7) D. state of Cochliobolus miyabeanus



(Fig.9) D. state of Cochliobolus sativus



(Fig.9) D. state of Cochliobolus setariae



(Fig.10) D. state of Trichometasphaeria turcica

This academic article was published by The International Institute for Science, Technology and Education (IISTE). The IISTE is a pioneer in the Open Access Publishing service based in the U.S. and Europe. The aim of the institute is Accelerating Global Knowledge Sharing.

More information about the publisher can be found in the IISTE's homepage: <a href="http://www.iiste.org">http://www.iiste.org</a>

# CALL FOR PAPERS

The IISTE is currently hosting more than 30 peer-reviewed academic journals and collaborating with academic institutions around the world. There's no deadline for submission. **Prospective authors of IISTE journals can find the submission instruction on the following page:** <a href="http://www.iiste.org/Journals/">http://www.iiste.org/Journals/</a>

The IISTE editorial team promises to the review and publish all the qualified submissions in a **fast** manner. All the journals articles are available online to the readers all over the world without financial, legal, or technical barriers other than those inseparable from gaining access to the internet itself. Printed version of the journals is also available upon request of readers and authors.

# **IISTE Knowledge Sharing Partners**

EBSCO, Index Copernicus, Ulrich's Periodicals Directory, JournalTOCS, PKP Open Archives Harvester, Bielefeld Academic Search Engine, Elektronische Zeitschriftenbibliothek EZB, Open J-Gate, OCLC WorldCat, Universe Digtial Library, NewJour, Google Scholar

























